Network Working Group Request for Comments: 4837 Category: Standards Track L. Khermosh PMC-SIERRA July 2007

Managed Objects of Ethernet Passive Optical Networks (EPON)

Status of This Memo

This document specifies an Internet standards track protocol for the Internet community, and requests discussion and suggestions for improvements. Please refer to the current edition of the "Internet Official Protocol Standards" (STD 1) for the standardization state and status of this protocol. Distribution of this memo is unlimited.

Copyright Notice

Copyright (C) The IETF Trust (2007).

Abstract

This document defines a portion of the Management Information Base (MIB) for use with network management protocols in TCP/IP based Internets. In particular, it defines objects for managing interfaces that conform to the Ethernet Passive Optical Networks (EPON) standard as defined in the IEEE Std 802.3ah-2004, which are extended capabilities to the Ethernet like interfaces.

Khermosh

Standards Track

[Page 1]

# Table of Contents

1.	The Inter	rnet-Standar	rd Manag	gement	Fr	am	ew	or	k	•	•	•	•	•	•	•	•	•	•	3
2.	Overview																			3
2	.1. Term	inology and	Abbrevi	lation	5															3
2	.2. EPON	Architectur	re Highl	lights																5
	2.2.1.	Introductior	ı																	5
	2.2.2.	Principles o	of Opera	ation																6
	2.2.3.	The Physical	L Media																	7
	2.2.4.	PMD Specific	cations																	8
		Point-to-Poi																		8
		Principles o																		10
		Forward Erro																		
2		gement Archi																		
3.		cture																		
4.		to Other MI																		
- 4		tion to the																		
		rfaces MIB .																		22
4		tion to the																		
		tion to the																		
		tion to the																		
5.		of IEEE 802.																		
6.		ons - The DO																		
7.		siderations																		
8.		dgements																		
9.		Considerati																		
10.	-	es																		
		ative Refere																		
		rmative Refere																		
т т I	J.Z. IIIIO	LUIGLIVE RELE	T GUICES		•	•	•	•	•	•	•	•	•	•	•	•	•	•	•	20

Standards Track

[Page 2]

1. The Internet-Standard Management Framework

For a detailed overview of the documents that describe the current Internet-Standard Management Framework, please refer to Section 7 of RFC 3410 [RFC3410]. Managed objects are accessed via a virtual information store, termed the Management Information Base or MIB. MIB objects are generally accessed through the Simple Network Management Protocol (SNMP). Objects in the MIB are defined using the mechanisms defined in the Structure of Management Information (SMI). This memo specifies a MIB module that is compliant to the SMIv2, which is described in STD 58, RFC 2578 [RFC2578]; STD 58, RFC 2579 [RFC2579]; and STD 58, RFC 2580 [RFC2580].

2. Overview

This document defines a portion of the Management Information Base (MIB) for use with network management protocols in  $\ensuremath{\mathsf{TCP}}/\ensuremath{\mathsf{IP}}$  based Internets. In particular, it defines objects for managing interfaces that conform to the Ethernet Passive Optical Networks (EPON) standard as defined in [802.3ah], which are extended capabilities to the Ethernet like interfaces. The document contains a list of management objects based on the attributes defined in the relevant parts of [802.3ah] Annex 30A, referring to EPON.

2.1. Terminology and Abbreviations

The key words "MUST", "MUST NOT", "REQUIRED", "SHALL", "SHALL NOT", "SHOULD", "SHOULD NOT", "RECOMMENDED", "MAY", and "OPTIONAL" in this document are to be interpreted as described in [RFC2119].

ACK - Acknowledge

- BER Bit Error Rate
- BW Bandwidth
- CO Central Office
- CPE Customer Premises Equipment
- CRC Cyclic Redundancy Check
- EFM Ethernet First Mile
- EPON Ethernet Passive Optical Network
- FCS Frame Check Sequence

Khermosh

Standards Track

[Page 3]

- FEC Forward Error Correction
- GMII Gigabit Media Independent Interface
- LAN Local Area Network
- LLID Logical Link Identifier
- MAC Media Access Control
- Mbps Megabit per second
- MDI Medium Dependent Interface
- MDIO Management Data Input/Output
- MPCP Multi-Point Control Protocol
- MP2PE Multi-Point to Point Emulation
- OAM Operation Administration Maintenance
- OLT Optical Line Terminal (Server unit of the EPON)
- OMP Optical Multi-Point
- ONU Optical Network Unit (Client unit of the EPON)
- P2MP Point-to-Multipoint
- P2PE Point-to-Point Emulation
- PCS Physical Coding Sublayer
- PHY Physical Layer
- PMA Physical Medium Attachment
- PMD Physical Medium Dependent
- PON Passive Optical Network
- RS Reconciliation Sublayer
- RTT Round Trip Time
- SLA Service Level Agreement

Khermosh

Standards Track

[Page 4]

SLD - Start of LLID Delimiter

TDM - Time Division Multiplexing

TQ - Time Quanta

2.2. EPON Architecture Highlights

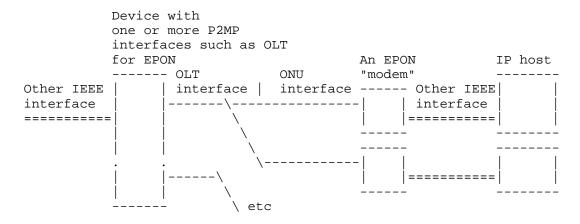
2.2.1. Introduction

The EPON standard, as defined in [802.3ah], defines the physical media (Layer 1) and media access (Layer 2) of the EPON interface. The EPON is a variant of the Gigabit Ethernet protocol for the Optical Access. The Optical Access topology is based on passive optical splitting topology. The link of a Passive Optical Network (PON) is based on a single, shared optical fiber with passive optical splitters dividing the single fiber into separate subscribers.

The Optical Line Terminal (OLT) is the server unit of the network, located at the Central Office (CO).

The Optical Network Unit (ONU) is the client unit of the network, located at the Customer Premises Equipment (CPE).

The following diagram describes the PON topology:



Khermosh

Standards Track

The IEEE layering architecture of an EPON interface is defined in the diagram of Figure 56.2 [802.3ah]. The following clauses in the [802.3ah] define the corresponding layers of an EPON interface:

clause 30 - Management

clause 60 - PMD for EPON media (Burst PMD)

clause 64 - MPCP (Multi-Point Control Protocol) - defines the Multi-Point architecture, and control protocol for the media access of EPON.

clause 65 -

- a) Virtual links definition for the EPON
- b) FEC
- c) PMA for the EPON.

2.2.2. Principles of Operation

The specification of the EPON interface is based on the specification of the gigabit Ethernet interface as described in [802.3], clauses 35 and 36. The Ethernet MAC is working in gigabit rate. The media interface to the MAC is through the GMII interface, as described in clause 35, and the PCS layer is based on the gigabit Ethernet PCS as described in clause 36. The special EPON layers are added to the Ethernet layering in the following places:

The MPCP is placed in the MAC control layer, providing the EPON control protocol. The Emulation layer, located at the RS (Reconciliation Sublayer), creates virtual private path to each ONU. The FEC layer is located between the PCS and PMA layers, enhancing reach and split performance of the optical link.

Khermosh

Standards Track

[Page 6]

RFC 4837

The following diagram describes the layering model of an EPON interface:

+======================================			÷
F	ligher layers	5	
1	802.1D Bridge		+
MAC client  +====================================	· · · ·	MAC client	+ +
MAC (	Control - (MI	PCP)	*NEW*
MAC		MAC	· · · · · · · · · · · · · · · · · · ·
P2P B	Imulation (P2	2PE)	*NEW*
+	GMII		т
+======================================	PCS		+
+======================================	FEC		+   *NEW*
+======================================	PMA		+   *Enhanced parameters + for EPON*
	PMD		*Enhanced parameters
	MDI		I I II
	Media	1	

<sup>2.2.3.</sup> The Physical Media

The physical link is a fiber optical link. The OLT and ONUs are connected through passive optical splitters. Downlink denotes the transmission from the OLT to the ONUs. Uplink denotes the transmission from the ONUs to the OLT. Uplink and downlink are multiplexed using separated wavelengths on the same fiber. The downlink is a broadcast medium where the OLT transmits the data to all ONUs. The uplink is a shared transmission medium for all of the ONUS. The uplink access is based on time division multiplexing (TDM) and the management of the TDM media access is defined by the Multi-

Khermosh

Standards Track

[Page 7]

Point Control Protocol (MPCP). The MPCP is a control protocol based on an inband packet messaging. The OLT sends control messages (GATE messages) allowing ONUs to transmit, defining when the transmission occurs and what is its duration. These messages define the transmission order and the amount of BW for each ONU. A scheduling algorithm at the OLT, which is not defined in the [802.3ah], is responsible for allocating the BW and controlling the delay of each ONU according to its SLA.

# 2.2.4. PMD Specifications

PMD specifications select the same optical wavelength plan as the [ITU-T.G.983]. The transceivers are derivatives of existing Ethernet optical transceivers, with dual wavelength on a single fiber, and extended burst capabilities for the uplink. The uplink burst capability is the burst transmission functionality for the ONUs and burst reception functionality for the OLT. The [802.3ah] selected very relaxed burst parameters to reduce the device cost of EPON products.

#### 2.2.5. Point-to-Point Emulation

The downstream is a broadcast link, which means that the OLT transmission is shared for all ONUs. The sharing of the transmission of the OLT has some negative privacy aspects and should be limited to broadcast traffic in nature only. The traffic dedicated to each ONU should not be shared. The solution provided by [802.3ah] is to partition the EPON link, in a virtual manner, between the ONUs. Each ONU has a dedicated virtual link to the OLT. The [802.3ah] also defines an additional link for broadcast transmission. The medium becomes an aggregation of point-to-point tunnels. The OLT cannot preserve its EPON interface as a single interface connected to N devices (following the properties of the physical interface). The EPON interface of the OLT is partitioned into separate virtual interfaces; an interface for each virtual link. Hence, the OLT behaves like a device with N virtual ports (and an additional port for the broadcast transmission). The additional single-copybroadcast channel (tagged as all one LLID) is added to allow the broadcast transmission within a single copy to all ONUs, preserving the inherent advantage of BW efficiency of the PON shared media. The ONUs filter the downlink traffic that is not intended for their reception, according to the virtual link marking. An LLID tag is attached at the preamble of the Ethernet packet denoting the virtual link. The LLID marks the destination port in the downstream and source port in the upstream.

Khermosh

Standards Track

[Page 8]

The virtual links concept is also used to avoid a violation of the [802.1d] bridging rules for peer-to-peer traffic in the PON. Peerto-peer traffic is traffic between ONUs in the same PON. The OLT cannot preserve the EPON interface as a single interface, connected to N devices, and allow traffic between these devices without violating the bridging rules. The source address and destination address of the peer-to-peer traffic are behind the same port and therefore the traffic should be discarded. The separation of the ONUs into virtual links solves this issue. The OLT has N virtual ports for the single physical EPON port. A bridge sees a single MAC Client for every link pair.

The private paths concept solves the networking problems and provides subscriber isolation.

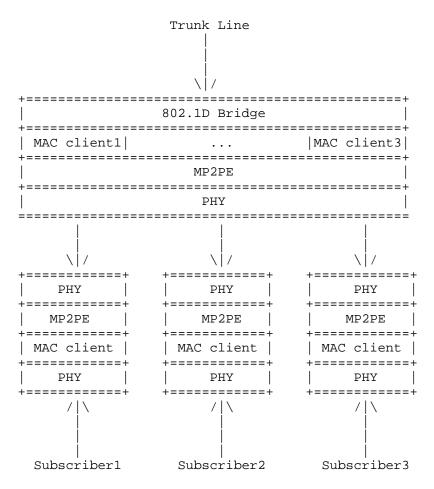
As the tunneling is only a virtual tunneling, there is a single physical interface and a single physical layer for the device so that some attributes are shared. For example, the interface has a single local MAC address.

The virtual tunneling for an OLT with 3 ONUs is illustrated in the following diagram.

Khermosh

Standards Track

[Page 9]



#### 2.2.6. Principles of the MPCP

The EPON standard defines a media access control of an optical Access network. The Access network has some substantial differences from the legacy LAN for which the Ethernet was designed. The differences lie mainly in the provisioning of the network. An Access network is an administrated environment, with an operator providing the service and subscribers consuming it. The operator is controlling the network and managing its traffic. For instance, BW is controlled and subscribers are billed for services. The MPCP protocol divides the Ethernet interfaces into two unequal types of network units. The first interface is an OLT interface, which is a server unit, controlling the network. The second interface is an ONU interface, which is a client unit, participating in the network.

Khermosh

Standards Track

[Page 10]

July 2007

The OLT, which is the server unit, manages the network. The MPCP controls the TDM transmission of the uplink. The MPCP is implemented messages using the 0x8808 Ethertype. These messages are not forwarded out of the MAC.

A concept of time must exist in the protocol in order to schedule the uplink transmission. A timestamp, which is set by the OLT and synchronized between the network units, is passed through the MPCP messages. The timestamp is also used to measure the RTT of each ONU. RTT is compensated by the OLT in the generation of the grants for the uplink transmission. The difference of incoming timestamp to local time allows the OLT to calculate the RTT. RTT compensation is needed as the RTT in an Access network can have a significant value. The standard allows the network to reach a 20 km distance, which is equivalent to a 200 usec RTT (25 Kbytes of data).

The TDM control is done using GATE messages. These messages define, for each ONU, the time for transmission and the length of transmission. The RTT is reduced from the transmission time in the GATE message to shift the transmission time of the ONU in the opposite direction.

A scheduling algorithm at the OLT, which is not defined in the [802.3ah], is responsible for dividing the BW and controlling the transmission delay of each ONU according to its SLA. The MPCP defines a closed loop operation in order for this algorithm to be efficient. The MPCP allows the ONUs to report on the amount of BW they require for transmission using a special REPORT message. This allows allocating BW to an ONU only when requested, relying on the statistical burst property of the traffic, and allowing different peak BW for different ONUs at different times; hence, allowing oversubscription of the BW. The REPORT message reports the amount of data waiting in the ONU queues.

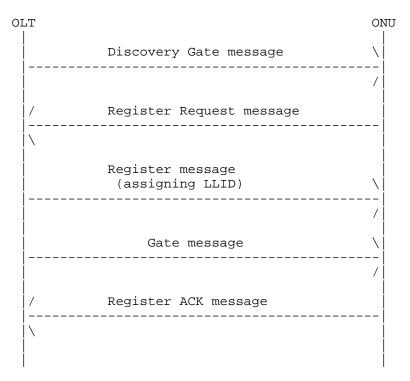
In addition, the MPCP defines a protocol of auto-discovery and registration of ONUs.

Khermosh

Standards Track

[Page 11]

The registration process is defined in the diagram below:



A new ONU requests to register (sends a REG\_REQUEST message) in a special discovery grant, allocated for that by the OLT. During that time, more than one ONU might try to register. A collision in transmission might occur, as the RTT of the new ONUs is not yet known. A random backoff mechanism of the transmission is used to schedule the following registration requests to avoid these collisions. When the OLT receives a REG\_REQUEST message of an ONU and approves this ONU, then it sends a REGISTER message to this ONU defining its LLID. From that point, the ONU transmission is scheduled by its LLID, knowing the RTT, and no collision can occur. The ONU replies with a REGISTER\_ACK message and the registration process of the MPCP ends. Higher layer protocols may be needed to authenticate the ONU and allow it to participate in the network.

The FEC is defined to enhance the link budget of the PON. As each splitter attenuates the optical signal, the number of the splits and the distance are limited by the link budget. Hence an FEC that

Khermosh

Standards Track

[Page 12]

<sup>2.2.7.</sup> Forward Error Correction (FEC)

improves the link budget has a benefit. The FEC code used is the RS(239,255,8), similar to the FEC code in [ITU-T.G.975], improving the BER from 1E-4 to 1E-12.

The FEC parity encapsulation is based on the framing of the Ethernet packet. The Ethernet packets are spaced by MAC rate adaptation, and the parity bytes are inserted after the packet in the provided space.

As the start and end of packet codewords also define the FEC boundaries, and they are outside the FEC protection, they are replaced by a series of symbols to reduce their vulnerability to errors.

The following diagram presents an FEC-protected frame:

+					+
S_FEC   Preamble/S	FD   Frame	FCS   	T_FEC	Parity	T_FEC   

The FEC is added in a separate layer between the PCS and PMA layers of the [802.3].

The FEC layer introduces a fixed delay in receive path and transmit path.

The FEC layer is optional.

#### 2.3. Management Architecture

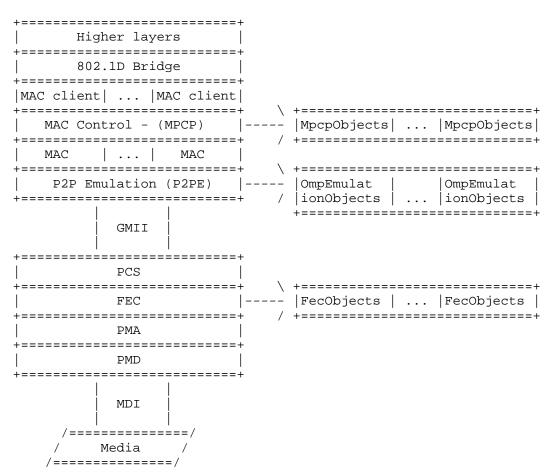
Each one of the EPON layers is accompanied by a management interface that is controlled through clause 30 of the [802.3ah]. As the [802.3ah] specification may be used for different applications, and some of the clauses may be used separately, the IEEE management clause allocates for each one of them a separate package. The MIB document follows this partition.

Khermosh

Standards Track

[Page 13]

The following diagram presents the relation of the MIB groups to the [802.3ah] layers:



The association is straightforward for the ONU interface. There is one logical and one physical interface, and a single copy exists for each layer that can be remotely queried by the OLT.

At the OLT there is a single physical interface and N virtual interfaces for the virtual links of the ONUs (and another virtual interface for the broadcast virtual link). As can be seen from the layering diagram above, the MAC layer is virtually duplicated. Therefore, in this document it was selected that the management of a virtual interface is like a physical interface, an interface index is allocated for each one of the virtual links, and an additional interface index is allocated for the OLT.

Khermosh

Standards Track

[Page 14]

To illustrate the interface modeling consider two devices; the first device has two physical interfaces, is typically located at a consumer's site, and is called an "ONU modem".

An "ONU modem" is shown in the figure below:

ONU interface | ONU | 10 megabit interface

This device would have 3 entries in the IF table, and one IF stack entry; for example:

ifIndex=1 - interface for 10 megabit interface

ifIndex=2 - interface for the optical interface

ifIndex=200 - interface for the ONU interface

And then in the IF stack table:

ifStackHigherLayer=200, ifStackLowerLayer=2 - map between the physical and the ONU

The second device has three physical interfaces, is typically located at the provider's site, and may be called a "headend".

A "headend" is shown in the figure below:

		-
1st OLT interface	=   Head -   end 	gigE interface 
2nd OLT interface		   _

Khermosh

Standards Track

[Page 15]

This device would have 5 entries (when there are no attached ONUs) in the IF table, for example: ifIndex=1 - interface for gigE interface ifIndex=2 - interface for 1st optical interface ifIndex=3 - interface for 2nd optical interface ifIndex=265535 - interface for the 1st OLT broadcast interface ifIndex=365535 - interface for the 2nd OLT broadcast interface And then in the IF stack table: ifStackHigherLayer=265535, ifStackLowerLayer=2 - map between the 1st physical and its broadcast interface ifStackHigherLayer=365535, ifStackLowerLayer=3 - map between the 2nd physical and its broadcast interface If two ONUs connected to the first OLT interface, then for example, the following entries would be added to the IF table: ifIndex=200001 - interface for the 1st ONU of 1st OLT ifIndex=200002 - interface for the 2nd ONU of 1st OLT And in the IF stack table: ifStackHigherLayer=200001, ifStackLowerLayer=2 - map between the 1st physical and 1st ONU ifStackHigherLayer=200002, ifStackLowerLayer=2 - map between the 1st physical and 2nd ONU

For each physical interface, there would be an entry (ifIndex) in the tables of the interface MIB module [RFC2863], MAU MIB module [RFC4836], and Etherlike MIB module [RFC3635]. Additionally, there would be entries (ifIndexes) for the virtual interfaces of the OLT interface. The justification for the additional allocation of indexes is that the virtual interfaces are quite well distinguished, as they connect different physical ONUs from the OLT side. For instance, there is a meaning for separate bad frames counter or bad octets counter for each virtual link, as the ONUs can be differently distanced. This is quite similar to a case of separate physical interfaces.

Khermosh

Standards Track

[Page 16]

The same partition concept exists for the MIB module of this document. Each row in the tables are indexed according to the ifIndex; specifically, there is a row for each virtual link. There are some control objects that are shared and are the same for the virtual interfaces (and they should have the same value for each ifIndex), but most of the objects have different values for N+1 logical interfaces at the OLT. This is done for each MIB group. It is a bit different from the [802.3ah] layering diagram, which presents the P2MP layer as a single layer, while duplicating the MAC and MAC client layers (please see the diagram above). However, from a management perspective, it is more convenient and neat to partition the management of the layers for the virtual links, as the atomic managed entity is the virtual link. It is also convenient to use the interface index of the virtual link for that purpose, as it is already used to index the rows of the virtual links at the Interface, MAU, and etherLike interfaces MIBs.

#### 3. MIB Structure

This document defines the DOT3 EPON MIB module. The DOT3 EPON MIB module defines the objects used for management of the [802.3ah] Point-to-Multipoint (P2MP) interfaces. These MIB objects are included in four groups.

i) The Multi-Point Control Protocol (MPCP) MIB objects - MIB objects related to [802.3ah], clause 64, Multi-Point Control Protocol attributes. The following tables are presented in this group:

The dot3MpcpControlTable defines the objects used for the configuration and status indication, which are per logical link, of MPCP compliant interfaces.

The dot3MpcpStatTable defines the statistics objects that are per logical link, of MPCP compliant interfaces.

The operational mode of an OLT/ONU for the tables is defined by the dot3MpcpMode object in the dot3MpcpControlTable.

ii) The OMPEmulation MIB objects - MIB objects related to [802.3ah], clause 65, point-to-point emulation attributes. The following tables are presented in this group:

The dot3OmpEmulationTable defines the objects used for the configuration and status indication, which are per logical links, of OMPEmulation compliant interfaces.

The dot3OmpEmulationStatTable defines the statistics objects that are per logical link, of OMPEmulation compliant interfaces.

Khermosh

Standards Track

[Page 17]

The operational mode of an OLT/ONU for the tables is defined by the dot30mpEmulationType object in the dot30mpEmulationTable.

iii) The FEC MIB objects - MIB objects related to [802.3ah], clause 60 and clause 65, EPON FEC attributes. The following table is presented in this group:

The dot3EponFecTable defines the objects used for the configuration and status indication, which are per logical link, of FEC EPON compliant interfaces.

iv) The EPON extended package MIB objects - MIB objects used for configuration and status indication with extended capabilities of the EPON interfaces. The following tables are presented in this group:

The dot3ExtPkgControlTable defines the objects, which are per logical link, used for the configuration and status indication of EPON compliant interfaces.

The dot3ExtPkgQueueTable defines the objects, which are per logical link, and per queue, used for the configuration and status indication of the ONU queues reported in the MPCP REPORT message, of EPON compliant interfaces.

The dot3ExtPkgQueueSetsTable defines the objects, which are per logical link, per queue, and per queue\_set, used for the configuration and status indication of the ONU queue\_sets reported in the MPCP REPORT message, of EPON compliant interfaces.

The dot3ExtPkgOptIfTable defines the objects, which are per logical link, used for the control and status indication of the optical interface of EPON compliant interfaces.

As described in the architecture section, each row in the tables is indexed according to the ifIndex; specifically, there is a row for each virtual link. There are a few control objects that are shared and have the same value for the virtual interfaces (and they should have the same value for each ifIndex), but most of the objects have different values for N+1 logical interfaces at the OLT. This is done for each MIB group. It is a bit different from the [802.3ah] layering diagram, which presents the P2MP layer as a single layer while duplicating the MAC and MAC client layers. However, from a management perspective, it is more convenient and neat to partition the management of the layers for the virtual links, as the atomic managed entity is the virtual link. It is also convenient to use the interface index of the virtual link for that purpose, as it is already used to index the rows of the virtual links at the Interface, MAU, and etherLike interfaces MIBS.

Khermosh

Standards Track

[Page 18]

For example, provided below are the values of the MPCP control table of an OLT with 3 registered ONUs:

The table below presents the MPCP control table of ONU1 in working mode. A single row exists in the table.

MPCP control MIB object	Value
ifIndex	100
dot3MpcpOperStatus	true
dot3MpcpAdminState	true
dot3MpcpMode	onu
dot3MpcpSyncTime	25
dot3MpcpLinkID	1
dot3MpcpRemoteMACAddress	OLT_MAC_Address
dot3MpcpRegistrationState	registered
dot3MpcpTransmitElapsed	10
dot3MpcpReceiveElapsed	10
dot3MpcpRoundTripTime	100

### Table 1

OLT\_MAC\_Address is the MAC address of the OLT EPON interface.

The creation of the rows of the ONU interface is done at initialization.

For example, provided below are the values for the MPCP control table of the ONU, after initialization, before registration.

Khermosh

Standards Track

[Page 19]

The table below presents the MPCP control table of ONU1 after initialization. A single row exists in the table.

MPCP control MIB object	Value
<pre>ifIndex ifIndex dot3MpcpOperStatus dot3MpcpAdminState dot3MpcpSyncTime dot3MpcpLinkID dot3MpcpRemoteMACAddress dot3MpcpRegistrationState dot3MpcpTransmitElapsed dot3MpcpReceiveElapsed dot3MpcpRoundTripTime</pre>	100 true true onu 0 00:00:00:00:00:00 unregistered 0 0 0

Table 2

Khermosh

Standards Track

[Page 20]

The table below presents the MPCP control table of the OLT in working mode. Four rows exist in the table associated with the virtual links.

MPCP control MIB object	Value	Value	Value	Value
ifIndex   dot3MpcpOperSt   atus	100001 true	100002   true	100003   true	165535 true
dot3MpcpAdminS tate	true	true	true	true
dot3MpcpMode	olt	olt	olt	olt
dot3MpcpSyncTi me	25	25	25	25
dot3MpcpLinkID	1	2	3	65535
dot3MpcpRemote	ONU1_MAC_	ONU2_MAC_A	ONU3_MAC_A	BRCT_MAC_A
MACAddress	Address	ddress	ddress	ddress
dot3MpcpRegist rationState	registere d	registered	registered	registered
dot3MpcpTransm itElapsed	10	10	10	10
dot3MpcpReceiv eElapsed	10	10	10	10
dot3MpcpRoundT ripTime	100	60	20	0

# Table 3

ONU1\_MAC\_Address is the MAC address of ONU1 EPON interface.

ONU2\_MAC\_Address is the MAC address of ONU2 EPON interface.

ONU3\_MAC\_Address is the MAC address of ONU3 EPON interface.

BRCT\_MAC\_Address is the MAC address of the broadcast EPON interface, which is the OLT MAC address.

The creation of the rows of the OLT interface and the broadcast virtual interface is done at initialization.

The creation of rows of the virtual interfaces at the OLT is done when the link is established (ONU registers) and the deletion is done when the link is deleted (ONU deregisters).

Khermosh

Standards Track

[Page 21]

For example, provided below are the values of the MPCP control table of the OLT after initialization, before the ONUs register.

The table below presents the MPCP control table of the OLT after initialization. A single row exists in this table associated with the virtual broadcast link.

MPCP control MIB object	Value
ifIndex	165535
dot3MpcpOperStatus	true
dot3MpcpAdminState	true
dot3MpcpMode	olt
dot3MpcpSyncTime	25
dot3MpcpLinkID	65535
dot3MpcpRemoteMACAddress	BRCT_MAC_Address
dot3MpcpRegistrationState	registered
dot3MpcpTransmitElapsed	10
dot3MpcpReceiveElapsed	100000
dot3MpcpRoundTripTime	0

## Table 4

 ${\tt BRCT\_MAC\_Address}$  is the MAC address of the broadcast EPON interface, which is the OLT MAC address.

- 4. Relation to Other MIB Modules
- 4.1. Relation to the Interfaces MIB and Ethernet-like Interfaces MIB

EPON interface is a kind of Ether-like interface. This MIB module extends the objects of the Interface MIB and the Ether-like Interfaces MIB for an EPON type interface.

Implementing this module therefore MUST require implementation of the Interfaces MIB module [RFC2863] and the Ethernet-like Interfaces MIB module [RFC3635].

Thus, each managed EPON interface would have a corresponding entry in the mandatory tables of the Ether-like MIB module found in [RFC3635], and likewise in the tables of the Interface MIB module found in [RFC2863]. Also each managed virtual EPON interface would have a corresponding entry in the mandatory tables of the Ether-like MIB module found in [RFC3635], and likewise in the tables of the Interface MIB module found in [RFC2863] with a dedicated ifIndex for this interface.

Khermosh

Standards Track

[Page 22]

In this document, there is no replication of the objects from these MIBs. Therefore, for instance, the document is defining dot3MpcpRemoteMACAddress only while assuming that the local MAC address object is already defined in [RFC3635].

The interface MIB module [RFC2863] defines the interface index (ifIndex). Interface Index, as specified in [RFC2863], is used in this MIB Module as an index to the EPON MIB tables. The ifIndex is used to denote the physical interface and the virtual link interfaces at the OLT. The OLT interface and the virtual link interfaces are stacked using the ifStack table defined in [RFC2863], and the ifInvStack defined in [RFC2864]. The OLT interface is the lower layer of all other interfaces associated with the virtual links.

This document defines the specific EPON objects of an ONU interface and an OLT interface. Information in the tables is per LLID. The rows in the EPON MIB tables referring to the LLIDs are denoted with the corresponding ifIndexes of the virtual link interfaces.

Please note that each virtual interface does not have a different physical MAC address at the OLT, as the physical interface is the same. It is specified in the [802.3ah], Section 64.1.2. The corresponding object of the Ether-like interface MIB is duplicated for all the virtual interfaces.

For example, the values of the Interface MIB objects are presented in the following tables, for an OLT with 3 registered ONUs:

Standards Track

[Page 23]

Interface MIB object	Value
ifIndex	1
ifDescr	"interface description"
ifType	ethernetCsmacd (6) 1000base-Px
ifMtu	MTU size (1522)
ifSpeed	100000000
ifPhysAddress	ONU_MAC_Address
ifAdminStatus	 up
ifOperStatus	Up
ifLastChange	ONUup_time
ifInOctets	ONU_octets_number
ifInUcastPkts	ONU_unicast_frame_number
ifInNUcastPkts	ONU_non_unicast_frame_number
ifInDiscards	ONU_discard_frame_number
ifInErrors	ONU_error_frame_number
ifInUnknownProtos	ONU_unknown_frame_number
ifOutOctets	ONU_octets_number
ifOutUcastPkts	ONU_unicast_frame_number
ifOutNUcastPkts	ONU_non_unicast_frame_number
ifOutDiscards	ONU_discard_frame_number
ifOutErrors	ONU_error_frame_number
ifOutQLen	ONU_queue_frame_number

The table below presents the objects of the Interface MIB of an ONU in working mode.

# Table 5

ONU\_MAC\_Address is the MAC address of the ONU EPON interface.

Khermosh

Standards Track

[Page 24]

The table	below	presents	the	objects	of	the	Interface	MIB	of	the	ONU
interface											
+				-+						+	

Interface MIB object	Value
<pre>ifIndex ifDescr ifType ifMtu ifSpeed ifPhysAddress ifAdminStatus ifOperStatus ifLastChange ifInOctets ifInUcastPkts ifInDiscards ifInDiscards ifInErrors ifInUnknownProtos ifOutOctets ifOutOctets ifOutUcastPkts ifOutUcastPkts ifOutUcastPkts ifOutDiscards ifOutDiscards ifOutDiscards ifOutErrors</pre>	100 "interface description" ethernetCsmacd (6) 1000base-Px MTU size (1522) 100000000 ONU_MAC_Address up Up up_time ONU1_octets_number ONU1_octets_number ONU1_unicast_frame_number ONU1_discard_frame_number ONU1_octets_number ONU1_error_frame_number ONU1_octets_number ONU1_octets_number ONU1_octets_number ONU1_octets_number ONU1_unicast_frame_number ONU1_unicast_frame_number ONU1_non_unicast_frame_number ONU1_discard_frame_number ONU1_discard_frame_number ONU1_error_frame_number
ifOutQLen	ONU1_queue_frame_number

# Table 6

ONU\_MAC\_Address is the MAC address of the ONU EPON interface.

The following values will be set in the ifStack and ifInvStack tables related to this example.

ifStackTable:

ifStackHigherLayer=100, ifStackLowerLayer=1 - map between the
physical interface and the ONU

ifInvStackTable:

ifStackLowerLayer=1, ifStackHigherLayer=100,- map between the ONU and the physical interface

Khermosh

Standards Track

[Page 25]

Interface MIB object	Value
ifIndex	2
ifDescr	"interface description"
ifType	ethernetCsmacd (6) 1000base-P>
ifMtu	MTU size (1522)
ifSpeed	100000000
ifPhysAddress	OLT_MAC_Address
ifAdminStatus	up
ifOperStatus	Up
ifLastChange	OLTup_time
ifInOctets	OLT_octets_number
ifInUcastPkts	OLT_unicast_frame_number
ifInNUcastPkts	OLT_non_unicast_frame_number
ifInDiscards	OLT_discard_frame_number
ifInErrors	OLT_error_frame_number
ifInUnknownProtos	OLT_unknown_frame_number
ifOutOctets	OLT_octets_number
ifOutUcastPkts	OLT_unicast_frame_number
ifOutNUcastPkts	OLT_non_unicast_frame_number
ifOutDiscards	OLT_discard_frame_number
ifOutErrors	OLT_error_frame_number
ifOutQLen	OLT_queue_frame_number

The table below presents the Interface MIB objects of an OLT interface.

# Table 7

OLT\_MAC\_Address is the MAC address of the OLT EPON interface.

Khermosh

Standards Track

[Page 26]

The table below presents the Interface MIB objects of an OLT interface, associated with the virtual link interfaces.

++	F	+	+	+
Interfac     eMIB   object	Value	Value	Value	Value
ifIndex ifDescr	200001 "interface description "	200002 "interface description "	200003   "interface   description   "	265535 "interface description"
ifType	ethernetCsm acd (6)	ethernetCsm acd (6)	ethernetCsm acd (6)	ethernetCsma cd (6)
ifMtu	MTUsize(152 2)	MTUsize(152 2)	MTUsize(152 2)	MTUsize(1522)
ifSpeed ifPhysAd dress	100000000 OLT_MAC_Add ress	100000000 OLT_MAC_Add ress	100000000 OLT_MAC_Add ress	1000000000 OLT_MAC_Addr ess
ifAdminS   tatus   ifOperSt	up Up	up Up	up     Up	up Up
atus   ifLastCh     ange	ONU1_up_tim e	ONU2_up_tim	   ONU3_up_tim   e	up_time
ifInOcte   ts   ifInUcas   tPkts   ifInNUca   stPkts	ONU1_octets _number ONU1_unic_f rame_num ONU1_non_un ic_frame_nu	ONU2_octets _number ONU2_unic_f rame_num ONU2_non_un ic_frame_nu	ONU3_octets number ONU3_unic_f rame_num ONU3_non_un ic_frame_nu	BRCT_octets_ number BRCT_unic_fr ame_num BRCT_non_uni c_frame_num
ifInDisc ards ifInErro rs ifInUnkn ownProto	m ONU1_disc_f rame_num ONU1_err_fr ame_num ONU1_unknw_ frame_num	m ONU2_disc_f rame_num ONU2_err_fr ame_num ONU2_unknw_ frame_num	m ONU3_disc_f rame_num ONU3_err_fr ame_num ONU3_unknw_ frame_num	BRCT_disc_fr ame_numr BRCT_err_fra me_num BRCT_unknw_f rame_num
s ifOutOct ets ifOutUca stPkts ifOutNUc astPkts	ONU1_octets _number ONU1_unic_f rame_num ONU1_non_un ic_frame_nu m	ONU2_octets _number ONU2_unic_f rame_num ONU2_non_un ic_frame_nu m	ONU3_octets _number ONU3_unic_f rame_num ONU3_non_un ic_frame_nu m	BRCT_octets_ number BRCT_unic_fr ame_num BRCT_non_uni c_frame_num

Khermosh

Standards Track

[Page 27]

+   Interfac   eMIB   object	Value	Value	Value	Value
ifOutDis	ONU1_disc_f	ONU2_disc_f	ONU3_disc_f	BRCT_disc_fr
cards	rame_num	rame_num	rame_num	ame_num
ifOutErr	ONU1_err_fr	ONU2_err_fr	ONU3_err_fr	BRCT_err_fra
ors	ame_num	ame_num	ame_num	me_num
ifOutQLe	ONU1_queue_	ONU2_queue_	ONU3_queue_	BRCt_queue_f
n	frame_num	frame_num	frame_num	rame_num

### Table 8

OLT\_MAC\_Address is the MAC address of the OLT EPON interface.

The following values will be set in the ifStack and ifInvStack tables related to this example:

ifStackTable:

ifStackHigherLayer=265535, ifStackLowerLayer=2 - map between the OLT physical interface and its broadcast virtual interface

ifStackHigherLayer=200001, ifStackLowerLayer=2 - map between the OLT physical interface and its virtual interface of the 1st ONU

ifStackHigherLayer=200002, ifStackLowerLayer=2 - map between the OLT physical interface and its virtual interface of the 2nd ONU

ifStackHigherLayer=200003, ifStackLowerLayer=2 - map between the OLT physical interface and its virtual interface of the 3rd ONU

ifInvStackTable:

ifStackLowerLayer=2, ifStackHigherLayer=265535, - map between the broadcast interface of the OLT and the OLT physical interface

ifStackLowerLayer=2, ifStackHigherLayer=200001 - map between the OLT virtual interface of the 1st ONU and the OLT physical interface

ifStackLowerLayer=2, ifStackHigherLayer=200002 - map between the OLT virtual interface of the 2nd ONU and the OLT physical interface

ifStackLowerLayer=2, ifStackHigherLayer=200003 - map between the OLT virtual interface of the 3rd ONU and the OLT physical interface

Khermosh

Standards Track

[Page 28]

The rows for the ONU interface, the OLT interface, and the OLT broadcast interface are created in initialization.

The creation of a row for a virtual link is done when the virtual link is established (ONU registers), and deletion is done when the virtual link is deleted (ONU deregisters).

The EPON MIB module also extends the Interface MIB module with a set of counters, which are specific for the EPON interface. The EPON MIB module implements the same handling of the counters when the operation of the interface starts or stops. The interface MIB document describes the possible behavior of counters when an interface is re-initialized using the ifCounterDiscontinuityTime indicator, indicating the discontinuity of the counters. Please see [RFC2863], Section 3.1.5, page 11 for more information. The counters of the EPON MIB should be handled in a similar manner.

4.2. Relation to the IEEE 802.3 MAU MIBs

The MAU types of the EPON Interface are defined in the amended MAU MIB document. This document assumes the implementation of the MAU MIB for this purpose and does not repeat the EPON MAU types. Therefore, implementing this module MUST require implementation of the MAU-MIB module [RFC4836].

The handling of the ifMAU tables for the EPON case is similar to the handling described in the former section for the Interface and Etherlike interface MIBs. A single row exists for the ONU in the ifMauTable. A row for each virtual link (N+1 rows) exists at the OLT, with a separate value of ifMauIfIndex for each virtual link.

As specified above, the rows for the ONU interface, the OLT interface, and the OLT broadcast interface are created in initialization.

The creation of a row for a virtual link is done when the virtual link is established (ONU registers), and deletion is done when the virtual link is deleted (ONU deregisters).

## 4.3. Relation to the EFM OAM MIB

The EPON interfaces are aimed to the optical access networks and most probably will be accompanied with the implementation of the OAM section of the [802.3ah]. Therefore, the EFM OAM MIB module [RFC4878] MAY be implemented when this MIB module is implemented defining managed objects for the OAM layer that are complementary to the EFM EPON MIB module. As the OAM is defined for a point-to-point link it is implemented in this case using the virtual links that are

Khermosh

Standards Track

[Page 29]

defined for the P2MP network, so that an instance is held for each Logical Link Identifier (LLID) of the EPON. The corresponding ifIndex of the virtual link is used as the ifIndex of the tables of the OAM MIB module for this purpose.

# 4.4. Relation to the Bridge MIB

It is very probable that an EPON OLT will implement a bridging functionality above the EPON interface layer, bridging between the EPON users and the network. Bridge functionality is specified at [802.1d]. In this scenario, the virtual ports of the EPON are corresponding to the virtual bridge ports. There is a direct mapping between the bridge ports and the LLIDs, which are virtual EPON channels.

Therefore, the bridge MIB modules ([RFC4188] and [RFC1525]) MAY be implemented when the EFM EPON MIB module is implemented for an EPON OLT, defining managed objects for the bridge layer.

The values of dot1dBasePortIfIndex would correspond to the ifIndex of the virtual port (1 for LLID1, 2 for LLID2, etc.).

The broadcast virtual EPON interface of the OLT has no direct mapping to a virtual bridge port as it is not port specific but used for broadcast traffic.

Standards Track

[Page 30]

# 5. Mapping of IEEE 802.3ah Managed Objects

This section contains the mapping between the managed objects defined in this document and the attributes defined in [802.3ah], clause 30. The tables are divided into relevant groups.

# oMPCP managed object class (30.3.5)

dot3EPON MIB module object	IEEE802.3ah attribute	Reference
ifIndex	+   aMPCPID	+
dot3MpcpOperStatus	aMPCPAdminState	30.3.5.1.2
dot3MpcpMode	aMPCPMode	30.3.5.1.3
dot3MpcpLinkID	aMPCPLinkID	30.3.5.1.4
dot3MpcpRemoteMACAddress	aMPCPRemoteMACAddress	30.3.5.1.5
dot3MpcpRegistrationState	aMPCPRegistrationState	30.3.5.1.6
dot3MpcpMACCtrlFramesTrans	aMPCPMACCtrlFramesTrans	30.3.5.1.7
mitted	mitted	
dot3MpcpMACCtrlFramesRecei	aMPCPMACCtrlFramesRecei	30.3.5.1.8
ved	ved	
dot3MpcpTxGate	aMPCPTxGate	30.3.5.1.9
dot3MpcpTxRegAck	aMPCPTxReqAck	30.3.5.1.1
		0
dot3MpcpTxRegister	aMPCPTxRegister	30.3.5.1.1
		1
dot3MpcpTxReqRequest	aMPCPTxReqRequest	30.3.5.1.1
		2
dot3MpcpTxReport	aMPCPTxReport	30.3.5.1.1
accorpop intopol o		3
dot3MpcpRxGate	aMPCPRxGate	30.3.5.1.1
		4
dot3MpcpRxRegAck	aMPCPRxReqAck	, _   30.3.5.1.1
		5
dot3MpcpRxRegister	aMPCPRxRegister	30.3.5.1.1
		6
dot3MpcpRxRegRequest	aMPCPRxRegRequest	30.3.5.1.1
		2010121 <u>-</u>   7
dot3MpcpRxReport	aMPCPRxReport	30.3.5.1.1
		8
dot3MpcpTransmitElapsed	aMPCPTransmitElapsed	30.3.5.1.1
		9
dot3MpcpReceiveElapsed	aMPCPReceiveElapsed	30.3.5.1.2
		0
dot3MpcpRoundTripTime	aMPCPRoundTripTime	30.3.5.1.2
		1
dot3MpcpDiscoveryWindowsSe	aMPCPDiscoveryWindowsSe	30.3.5.1.2
nt	nt	2

Khermosh

Standards Track

[Page 31]

+   dot3EPON MIB module object	IEEE802.3ah attribute	+   Reference
dot3MpcpDiscoveryTimeout	aMPCPDiscoveryTimeout	30.3.5.1.2   3
<pre>dot3MpcpMaximumPendingGran ts dot3MpcpAdminState dot3MpcpSyncTime </pre>	aMPCPMaximumPendingGran ts aMPCPAdminControl SyncTime	30.3.5.1.2 4 30.3.5.2.1 64.3.3.2

Table 9	9
---------	---

# oOMPEmulation managed object class (30.3.7)

IEEE802.3ah attribute	Reference
aOMPEmulationID	
aompeniuracionid	1
aOMPEmulationTy	30.3.7.1.
1	2 30.3.7.1.
aSUDELLOIS	30.3.7.1.
aCRC8Errors	30.3.7.1.
aCooditID	4 30.3.7.1.
agoodtiti	30.3.7.1. 5
aONUPONcastLLID	30.3.7.1.
	6 30.3.7.1.
auliponcascillid	30.3.7.1.   7
aBadLLID	30.3.7.1.
	8
	aOMPEmulationTy pe aSLDErrors aCRC8Errors aGoodLLID aONUPONcastLLID aOLTPONcastLLID

Table 10

Khermosh

Standards Track

[Page 32]

oMAU managed object class (30.5.1)

+   dot3EPON MIB module object 	IEEE802.3ah attribute	Reference
dot3EponFecPCSCodingViolation	aPCSCodingViolation	30.5.1.1.1
dot3EponFecAbility	aFECAbility	30.5.1.1.1 3
dot3EponFecMode	aFECmode	30.5.1.1.1
dot3EponFecCorrectedBlocks	aFECCorrectedBlocks	30.5.1.1.1
dot3EponFecUncorrectableBlocks	aFECUncorrectableBl ocks	30.5.1.1.1 6
dot3EponFecBufferHeadCodingVio lation		

## Table 11

# 6. Definitions - The DOT3 EPON MIB Module DOT3-EPON-MIB DEFINITIONS ::= BEGIN

IMPORTS MODULE-IDENTITY, mib-2, OBJECT-TYPE, Counter32, Integer32, Unsigned32, Counter64 FROM SNMPv2-SMI TruthValue, MacAddress FROM SNMPv2-TC ifIndex FROM IF-MIB MODULE-COMPLIANCE, OBJECT-GROUP FROM SNMPv2-CONF ; dot3EponMIB MODULE-IDENTITY LAST-UPDATED "200703290000Z" -- March 29, 2007 ORGANIZATION "IETF Ethernet Interfaces and Hub MIB Working Group" CONTACT-INFO "WG charter: http://www.ietf.org/html.charters/hubmib-charter.html Mailing Lists: General Discussion: hubmib@ietf.org To Subscribe: hubmib-request@ietf.org

Khermosh

Standards Track

[Page 33]

In Body: subscribe your\_email\_address Chair: Bert Wijnen Postal: Lucent Technologies Schagen 33 3461 GL Linschoten Netherlands Tel: +31-348-407-775 E-mail: bwijnen@lucent.com Editor: Lior Khermosh Postal: PMC-SIERRA Kohav Hertzelia bldg, 4 Hasadnaot St. Hertzliya Pituach 46120, ISRAEL P.O.Box 2089 Hertzliya Pituach 46120 Israel Tel: +972-9-9628000 Ext: 302 E-mail: lior\_khermosh@pmc-sierra.com" DESCRIPTION "The objects in this MIB module are used to manage the Ethernet in the First Mile (EFM) Ethernet Passive Optical Network (EPON) Interfaces as defined in IEEE P802.3ah clauses 60, 64, and 65. The following reference is used throughout this MIB module: [802.3ah] refers to: Information technology - Telecommunications and information exchange between systems - Local and metropolitan area networks - Specific requirements -Part 3: Carrier sense multiple access with collision detection (CSMA/CD) access method and physical layer specifications - Media Access Control Parameters, Physical Layers and Management Parameters for subscriber access networks. IEEE Std 802.3ah-2004, October 2004. Of particular interest are clause 64 (Multi-Point Control Protocol - MPCP), clause 65 (Point-to-Multipoint Reconciliation Sublayer - P2MP RS), clause 60 (Ethernet Passive Optical Network Physical Medium Dependent - EPON PMDs), clause 30, 'Management', and clause 45, 'Management Data Input/Output (MDIO) Interface'. Copyright (C) The IETF Trust (2007). This version of this MIB module is part of 4837; see the RFC itself for full legal notices. Key abbreviations: BER - Bit Error Rate BW - bandwidth

Khermosh

Standards Track

[Page 34]

RFC 4837

CRC - Cyclic Redundancy Check EFM - Ethernet First Mile EPON - Ethernet Passive Optical Network FEC - Forward Error Correction LLID - Logical Link Identifier MAC - Media Access Control Mbps - Megabit per second MDIO - Management Data Input/Output MPCP - Multi-Point Control Protocol OLT - Optical Line Terminal (Server unit of the EPON) OMP - Optical Multi-Point ONU - Optical Network Unit (Client unit of the EPON) P2MP - Point-to-Multipoint PHY - Physical Layer PMD - Physical Medium Dependent PON - Passive Optical Network RTT - Round Trip Time SLD - Start of LLID Delimiter TQ - Time Quanta п REVISION "200703290000Z" -- March 29, 2007 DESCRIPTION "Initial version, published as RFC 4837." ::= { mib-2 155 } dot3EponObjects OBJECT IDENTIFIER ::= { dot3EponMIB 1} dot3EponConformance OBJECT IDENTIFIER ::= { dot3EponMIB 2} -- MPCP MIB modules definitions ([802.3ah], clause 30.3.5) dot3EponMpcpObjects OBJECT IDENTIFIER ::= { dot3EponObjects 1 } dot3MpcpControlTable OBJECT-TYPE SYNTAX SEQUENCE OF Dot3MpcpControlEntry MAX-ACCESS not-accessible STATUS current DESCRIPTION "A Table of dot3 Multi-Point Control Protocol (MPCP) MIB objects. The entries in the table are control and status objects of the MPCP. Each object has a row for every virtual link denoted by the corresponding ifIndex. The LLID field, as defined in the [802.3ah], is a 2-byte register (15-bit field and a broadcast bit) limiting the number of virtual links to 32768. Typically the number

KhermoshStandards Track[Page 35]

```
of expected virtual links in a PON is like the number of
            ONUs, which is 32-64, plus an additional entry for
            broadcast LLID (with a value of 0xfff)."
    ::= { dot3EponMpcpObjects 1 }
dot3MpcpControlEntry OBJECT-TYPE
    SYNTAX Dot3MpcpControlEntry
   MAX-ACCESS not-accessible
    STATUS current
    DESCRIPTION
            "An entry in the dot3 MPCP Control table.
            Rows exist for an OLT interface and an ONU interface.
            A row in the table is denoted by the ifIndex of the link
            and it is created when the ifIndex is created.
            The rows in the table for an ONU interface are created
            at system initialization.
            The row in the table corresponding to the OLT ifIndex
            and the row corresponding to the broadcast virtual link
            are created at system initialization.
            A row in the table corresponding to the ifIndex of a
            virtual links is created when a virtual link is
            established (ONU registers) and deleted when the virtual
            link is deleted (ONU deregisters)."
    INDEX { ifIndex }
    ::= { dot3MpcpControlTable 1}
Dot3MpcpControlEntry ::=
    SEQUENCE {
       dot3MpcpOperStatus
                                            TruthValue,
        dot3MpcpAdminState
                                            TruthValue,
       dot3MpcpMode
                                            INTEGER,
        dot3MpcpSyncTime
                                           Unsigned32,
                                          Unsigned32,
        dot3MpcpLinkID
       dot3MpcpRemoteMACAddress
                                           MacAddress,
       dot3MpcpRegistrationState
                                            INTEGER,
                                        INTEGER,
Unsigned32,
Unsigned32,
Unsigned32,
       dot3MpcpTransmitElapsed
       dot3MpcpReceiveElapsed
                                            Unsigned32,
       dot3MpcpRoundTripTime
       dot3MpcpMaximumPendingGrants Unsigned32
    }
dot3MpcpOperStatus OBJECT-TYPE
    SYNTAX TruthValue
   MAX-ACCESS read-only
    STATUS current
   DESCRIPTION
```

"This object reflects the operational state of the Multi-Point MAC Control sublayer as defined in

Khermosh

Standards Track

[Page 36]

```
[802.3ah], clause 64. When the value is true(1), the
             interface will act as if the Multi-Point Control Protocol
             is enabled. When the value is false(2), the interface
            will act as if the Multi-Point Control Protocol is
            disabled. The operational state can be changed using the
            dot3MpcpAdminState object.
            This object is applicable for an OLT, with the same
            value for all virtual interfaces, and for an ONU."
    REFERENCE
               "[802.3ah], 30.3.5.1.2."
    ::= { dot3MpcpControlEntry 1 }
dot3MpcpAdminState OBJECT-TYPE
    SYNTAX TruthValue
   MAX-ACCESS read-write
    STATUS current
    DESCRIPTION
            "This object is used to define the admin state of the
            Multi-Point MAC Control sublayer, as defined in
             [802.3ah], clause 64, and to reflect its state.
            When selecting the value as true(1), the Multi-Point
            Control Protocol of the interface is enabled.
            When selecting the value as false(2), the Multi-Point
            Control Protocol of the interface is disabled.
            This object reflects the administrative state of the
            Multi-Point Control Protocol of the interface.
            The write operation is not restricted in this document
            and can be done at any time. Changing
            dot3MpcpAdminState state can lead to disabling the
            Multi-Point Control Protocol on the respective interface,
            leading to the interruption of service for the users
            connected to the respective EPON interface.
            This object is applicable for an OLT, with the same
            value for all virtual interfaces, and for an ONU."
    REFERENCE "[802.3ah], 30.3.5.2.1."
   DEFVAL { false }
    ::= { dot3MpcpControlEntry 2 }
dot3MpcpMode OBJECT-TYPE
    SYNTAX INTEGER {
           olt(1),
           onu(2)
    MAX-ACCESS read-only
    STATUS current
   DESCRIPTION
            "This object is used to identify the operational
            state of the Multi-Point MAC Control sublayer as
            defined in [802.3ah], clause 64. Reading olt(1) for an
```

Khermosh

Standards Track

[Page 37]

```
OLT (server) mode and onu(2) for an ONU (client) mode.
             This object is used to identify the operational mode
             for the MPCP tables.
             This object is applicable for an OLT, with the same
             value for all virtual interfaces, and for an ONU."
   REFERENCE "[802.3ah], 30.3.5.1.3."
   DEFVAL { olt }
    ::= { dot3MpcpControlEntry 3 }
dot3MpcpSyncTime OBJECT-TYPE
    SYNTAX Unsigned32
   UNITS "TQ (16nsec)"
   MAX-ACCESS read-only
    STATUS current
   DESCRIPTION
            "An object that reports the 'sync lock time' of the
            OLT receiver in increments of Time Quanta (TQ)-16ns
             as defined in [802.3ah], clauses 60, 64, and 65. The
             value returned shall be (sync lock time ns)/16. If
             this value exceeds (2<sup>32-1</sup>), the value (2<sup>32-1</sup>) shall
             be returned. This object is applicable for an OLT,
             with the same value for all virtual interfaces, and
            for an ONU."
   REFERENCE "[802.3ah], 64.3.3.2."
   ::= { dot3MpcpControlEntry 4 }
dot3MpcpLinkID OBJECT-TYPE
    SYNTAX Unsigned32
   MAX-ACCESS read-only
    STATUS current
   DESCRIPTION
            "An object that identifies the Logical Link
             Identifier (LLID) associated with the MAC of the virtual
             link as specified in [802.3ah], clause 65.1.3.2.2.
             This object is applicable for an OLT and an ONU. At the
             OLT, it has a distinct value for each virtual interface.
             The ONU and the corresponding virtual MAC of the OLT,
             for the same virtual link, have the same value.
             Value is assigned when the ONU registers.
            Value is freed when the ONU deregisters."
   REFERENCE "[802.3ah], 30.3.5.1.4."
    ::= { dot3MpcpControlEntry 5 }
dot3MpcpRemoteMACAddress OBJECT-TYPE
    SYNTAX MacAddress
   MAX-ACCESS read-only
   STATUS current
   DESCRIPTION
```

Standards Track

[Page 38]

```
"An object that identifies the source_address
            parameter of the last MPCPDUs passed to the MAC Control.
            This value is updated on reception of a valid frame with
            1) a destination Field equal to the reserved multicast
             address for MAC Control as specified in [802.3], Annex
             31A; 2) the lengthOrType field value equal to the reserved
            Type for MAC Control as specified in [802.3], Annex
            31A; 3) an MPCP subtype value equal to the subtype
            reserved for MPCP as specified in [802.3ah], Annex 31A.
            This object is applicable for an OLT and an ONU. At the
            OLT, it has a distinct value for each virtual interface.
            The value reflects the MAC address of the remote entity
            and therefore the OLT holds a value for each LLID, which
            is the MAC address of the ONU; the ONU has a single
            value that is the OLT MAC address."
    REFERENCE "[802.3ah], 30.3.5.1.5."
    ::= { dot3MpcpControlEntry 6 }
dot3MpcpRegistrationState OBJECT-TYPE
   SYNTAX INTEGER {
           unregistered(1),
           registering(2),
           registered(3)
   MAX-ACCESS read-only
    STATUS current
    DESCRIPTION
            "An object that identifies the registration state
            of the Multi-Point MAC Control sublayer as defined in
            [802.3ah], clause 64. When this object has the
            enumeration unregistered(1), the interface is
            unregistered and may be used for registering a link
            partner. When this object has the enumeration
            registering(2), the interface is in the process of
            registering a link-partner. When this object has the
            enumeration registered(3), the interface has an
            established link-partner.
            This object is applicable for an OLT and an ONU. At the
            OLT, it has a distinct value for each virtual interface."
    REFERENCE "[802.3ah], 30.3.5.1.6."
    ::= { dot3MpcpControlEntry 7 }
dot3MpcpTransmitElapsed OBJECT-TYPE
   SYNTAX Unsigned32
           "TQ (16nsec)"
   UNITS
   MAX-ACCESS read-only
   STATUS current
   DESCRIPTION
```

Standards Track

[Page 39]

Managed Objects of EPON

July 2007

"An object that reports the interval from the last MPCP frame transmission in increments of Time Quanta (TQ)-16ns. The value returned shall be (interval from last MPCP frame transmission in ns)/16. If this value exceeds  $(2^{32}-1)$ , the value  $(2^{32}-1)$  shall be returned. This object is applicable for an OLT and an ONU. At the OLT, it has a distinct value for each virtual interface." REFERENCE "[802.3ah], 30.3.5.1.19." ::= { dot3MpcpControlEntry 8 } dot3MpcpReceiveElapsed OBJECT-TYPE SYNTAX Unsigned32 "TQ (16nsec)" UNITS MAX-ACCESS read-only STATUS current DESCRIPTION "An object that reports the interval from last MPCP frame reception in increments of Time Quanta (TQ)-16ns. The value returned shall be (interval from last MPCP frame reception in ns)/16. If this value exceeds (2<sup>32-1</sup>), the value (2<sup>32</sup>-1) shall be returned. This object is applicable for an OLT and an ONU. At the OLT, it has a distinct value for each virtual interface." "[802.3ah], 30.3.5.1.20." REFERENCE ::= { dot3MpcpControlEntry 9 } dot3MpcpRoundTripTime OBJECT-TYPE SYNTAX Unsigned32 (0..'ffff'h) UNITS "TQ (16nsec)" MAX-ACCESS read-only STATUS current DESCRIPTION "An object that reports the MPCP round trip time in increments of Time Quanta (TQ)-16ns. The value returned shall be (round trip time in ns)/16. If this value exceeds  $(2^{16-1})$ , the value  $(2^{16-1})$  shall be returned. This object is applicable for an OLT and an ONU. At the OLT, it has a distinct value for each virtual interface." REFERENCE "[802.3ah], 30.3.5.1.21." ::= { dot3MpcpControlEntry 10 } dot3MpcpMaximumPendingGrants OBJECT-TYPE SYNTAX Unsigned32 (0..255) MAX-ACCESS read-only STATUS current DESCRIPTION "An object that reports the maximum number of grants that an ONU can store for handling. The maximum number

Khermosh

Standards Track

[Page 40]

of grants that an ONU can store for handling has a range of 0 to 255. This object is applicable for an OLT and an ONU. At the OLT, it has a distinct value for each virtual interface. At the OLT, the value should be zero." REFERENCE "[802.3ah], 30.3.5.1.24." ::= { dot3MpcpControlEntry 11 } dot3MpcpStatTable OBJECT-TYPE SYNTAX SEQUENCE OF Dot3MpcpStatEntry MAX-ACCESS not-accessible STATUS current DESCRIPTION "This table defines the list of statistics counters of an interface implementing the [802.3ah], clause 64 MPCP. Each object has a row for every virtual link denoted by the corresponding if Index. The LLID field, as defined in the [802.3ah], is a 2-byte register (15-bit field and a broadcast bit) limiting the number of virtual links to 32768. Typically the number of expected virtual links in a PON is like the number of ONUs, which is 32-64, plus an additional entry for broadcast LLID (with a value of 0xfff)." ::= { dot3EponMpcpObjects 2 } dot3MpcpStatEntry OBJECT-TYPE SYNTAX Dot3MpcpStatEntry MAX-ACCESS not-accessible STATUS current DESCRIPTION "An entry in the table of statistics counters of the [802.3ah], clause 64, MPCP interface. Rows exist for an OLT interface and an ONU interface. A row in the table is denoted by the ifIndex of the link and it is created when the ifIndex is created. The rows in the table for an ONU interface are created at system initialization. The row in the table corresponding to the OLT ifIndex and the row corresponding to the broadcast virtual link are created at system initialization. A row in the table corresponding to the ifIndex of a virtual link is created when a virtual link is established (ONU registers) and deleted when the virtual link is deleted (ONU deregisters)." INDEX { ifIndex} ::= { dot3MpcpStatTable 1 } Dot3MpcpStatEntry ::=

Khermosh

Standards Track

[Page 41]

SEQUENCE { dot3MpcpMACCtrlFramesTransmitted Counter64, dot3MpcpMACCtrlFramesReceived Counter64, dot3MpcpDiscoveryWindowsSent Counter32, Counter32, dot3MpcpDiscoveryTimeout Counter64, dot3MpcpTxRegRequest dot3MpcpRxRegRequest Counter64, dot3MpcpTxRegAck Counter64, dot3MpcpRxRegAck Counter64, dot3MpcpTxReport Counter64, dot3MpcpRxReport Counter64, Counter64, dot3MpcpTxGate Counter64, dot3MpcpRxGate dot3MpcpTxRegister Counter64, dot3MpcpRxRegister Counter64 } dot3MpcpMACCtrlFramesTransmitted OBJECT-TYPE SYNTAX Counter64 UNITS "frames" MAX-ACCESS read-only STATUS current DESCRIPTION "A count of MPCP frames passed to the MAC sublayer for transmission. This counter is incremented when a MA\_CONTROL.request service primitive is generated within the MAC control sublayer with an opcode indicating an MPCP frame. This object is applicable for an OLT and an ONU. At the OLT it has a distinct value for each virtual interface. Discontinuities of this counter can occur at re-initialization of the management system, and at other times as indicated by the value of the ifCounterDiscontinuityTime object of the Interface MIB module." REFERENCE "[802.3ah], 30.3.5.1.7." ::= { dot3MpcpStatEntry 1 } dot3MpcpMACCtrlFramesReceived OBJECT-TYPE SYNTAX Counter64 UNITS "frames" MAX-ACCESS read-only STATUS current DESCRIPTION "A count of MPCP frames passed by the MAC sublayer to the MAC Control sublayer. This counter is incremented when a ReceiveFrame function call returns a valid frame with 1) a lengthOrType field value equal to the reserved

Khermosh

Standards Track

[Page 42]

Type for 802.3\_MAC\_Control as specified in clause 31.4.1.3, and 2) an opcode indicating an MPCP frame. This object is applicable for an OLT and an ONU. At the OLT, it has a distinct value for each virtual interface. Discontinuities of this counter can occur at re-initialization of the management system and at other times, as indicated by the value of the ifCounterDiscontinuityTime object of the Interface MIB module." "[802.3ah], 30.3.5.1.8." REFERENCE ::= { dot3MpcpStatEntry 2} dot3MpcpDiscoveryWindowsSent OBJECT-TYPE SYNTAX Counter32 MAX-ACCESS read-only STATUS current DESCRIPTION "A count of discovery windows generated. The counter is incremented by one for each generated discovery window. This object is applicable for an OLT and an ONU. At the OLT, it has a distinct value for each virtual interface. At the ONU, the value should be zero. Discontinuities of this counter can occur at re-initialization of the management system and at other times, as indicated by the value of the ifCounterDiscontinuityTime object of the Interface MIB module." REFERENCE "[802.3ah], 30.3.5.1.22." ::= { dot3MpcpStatEntry 3} dot3MpcpDiscoveryTimeout OBJECT-TYPE SYNTAX Counter32 MAX-ACCESS read-only STATUS current DESCRIPTION "A count of the number of times a discovery timeout occurs. Increment the counter by one for each discovery processing state-machine reset resulting from timeout waiting for message arrival. This object is applicable for an OLT and an ONU. At the OLT, it has a distinct value for each virtual interface. Discontinuities of this counter can occur at re-initialization of the management system and at other times, as indicated by the value of the ifCounterDiscontinuityTime object of the Interface MIB module." REFERENCE "[802.3ah], 30.3.5.1.23."

KhermoshStandards Track[Page 43]

::= { dot3MpcpStatEntry 4} dot3MpcpTxRegRequest OBJECT-TYPE SYNTAX Counter64 UNITS "frames" MAX-ACCESS read-only STATUS current DESCRIPTION "A count of the number of times a REGISTER\_REQ MPCP frame transmission occurs. Increment the counter by one for each REGISTER\_REQ MPCP frame transmitted as defined in [802.3ah], clause 64. This object is applicable for an OLT and an ONU. At the OLT, it has a distinct value for each virtual interface. At the OLT, the value should be zero. Discontinuities of this counter can occur at re-initialization of the management system and at other times, as indicated by the value of the ifCounterDiscontinuityTime object of the Interface MIB module." REFERENCE "[802.3ah], 30.3.5.1.12." ::= { dot3MpcpStatEntry 5} dot3MpcpRxRegRequest OBJECT-TYPE SYNTAX Counter64 UNITS "frames" MAX-ACCESS read-only STATUS current DESCRIPTION "A count of the number of times a REGISTER\_REQ MPCP frame reception occurs. Increment the counter by one for each REGISTER\_REQ MPCP frame received as defined in [802.3ah], clause 64. This object is applicable for an OLT and an ONU. At the OLT, it has a distinct value for each virtual interface. At the ONU, the value should be zero. Discontinuities of this counter can occur at re-initialization of the management system and at other times, as indicated by the value of the ifCounterDiscontinuityTime object of the Interface MIB module." REFERENCE "[802.3ah], 30.3.5.1.17." ::= { dot3MpcpStatEntry 6} dot3MpcpTxRegAck OBJECT-TYPE SYNTAX Counter64 UNITS "frames" MAX-ACCESS read-only

Khermosh

Standards Track

[Page 44]

```
STATUS current
   DESCRIPTION
            "A count of the number of times a REGISTER_ACK MPCP
            frame transmission occurs. Increment the counter by one
            for each REGISTER_ACK MPCP frame transmitted as defined
            in [802.3ah], clause 64.
            This object is applicable for an OLT and an ONU. At the
            OLT, it has a distinct value for each virtual interface.
            At the OLT, the value should be zero.
            Discontinuities of this counter can occur at
            re-initialization of the management system and at other
            times, as indicated by the value of the
            ifCounterDiscontinuityTime object of the Interface MIB
            module."
REFERENCE
            "[802.3ah], 30.3.5.1.10."
   ::= { dot3MpcpStatEntry 7}
dot3MpcpRxRegAck OBJECT-TYPE
   SYNTAX Counter64
   UNITS "frames"
   MAX-ACCESS read-only
    STATUS current
   DESCRIPTION
            "A count of the number of times a REGISTER_ACK MPCP
            frame reception occurs.
            Increment the counter by one for each REGISTER_ACK MPCP
            frame received as defined in [802.3ah], clause 64.
            This object is applicable for an OLT and an ONU. At the
            OLT, it has a distinct value for each virtual interface.
            At the ONU, the value should be zero.
            Discontinuities of this counter can occur at
            re-initialization of the management system and at other
            times, as indicated by the value of the
            ifCounterDiscontinuityTime object of the Interface MIB
            module."
    REFERENCE "[802.3ah], 30.3.5.1.15."
    ::= { dot3MpcpStatEntry 8}
dot3MpcpTxReport OBJECT-TYPE
    SYNTAX Counter64
   UNITS "frames"
   MAX-ACCESS read-only
   STATUS current
   DESCRIPTION
            "A count of the number of times a REPORT MPCP frame
            transmission occurs. Increment the counter by one for
            each REPORT MPCP frame transmitted as defined in
             [802.3ah], clause 64.
```

Standards Track

[Page 45]

This object is applicable for an OLT and an ONU. At the OLT, it has a distinct value for each virtual interface. At the OLT, the value should be zero. Discontinuities of this counter can occur at re-initialization of the management system and at other times, as indicated by the value of the ifCounterDiscontinuityTime object of the Interface MIB module." REFERENCE "[802.3ah], 30.3.5.1.13." ::= { dot3MpcpStatEntry 9} dot3MpcpRxReport OBJECT-TYPE SYNTAX Counter64 UNITS "frames" MAX-ACCESS read-only STATUS current DESCRIPTION "A count of the number of times a REPORT MPCP frame reception occurs. Increment the counter by one for each REPORT MPCP frame received as defined in [802.3ah], clause 64. This object is applicable for an OLT and an ONU. At the OLT, it has a distinct value for each virtual interface. At the ONU, the value should be zero. Discontinuities of this counter can occur at re-initialization of the management system and at other times, as indicated by the value of the ifCounterDiscontinuityTime object of the Interface MIB module." REFERENCE "[802.3ah], 30.3.5.1.18." ::= { dot3MpcpStatEntry 10} dot3MpcpTxGate OBJECT-TYPE SYNTAX Counter64 UNITS "frames" MAX-ACCESS read-only STATUS current DESCRIPTION "A count of the number of times a GATE MPCP frame transmission occurs. Increment the counter by one for each GATE MPCP frame transmitted as defined in [802.3ah], clause 64. This object is applicable for an OLT and an ONU. At the OLT, it has a distinct value for each virtual interface.

> At the ONU, the value should be zero. Discontinuities of this counter can occur at re-initialization of the management system and at other

```
times, as indicated by the value of the
```

Khermosh

Standards Track

[Page 46]

```
ifCounterDiscontinuityTime object of the Interface MIB
            module."
    REFERENCE "[802.3ah], 30.3.5.1.9."
    ::= { dot3MpcpStatEntry 11}
dot3MpcpRxGate OBJECT-TYPE
    SYNTAX Counter64
    UNITS "frames"
   MAX-ACCESS read-only
    STATUS current
   DESCRIPTION
           "A count of the number of times a GATE MPCP frame
            reception occurs.
            Increment the counter by one for each GATE MPCP frame
            received as defined in [802.3ah], clause 64.
            This object is applicable for an OLT and an ONU. At the
            OLT, it has a distinct value for each virtual interface.
            At the OLT, the value should be zero.
            Discontinuities of this counter can occur at
            re-initialization of the management system and at other
            times, as indicated by the value of the
            ifCounterDiscontinuityTime object of the Interface MIB
            module."
    REFERENCE
              "[802.3ah], 30.3.5.1.14."
    ::= { dot3MpcpStatEntry 12}
dot3MpcpTxRegister OBJECT-TYPE
    SYNTAX Counter64
    UNITS "frames"
   MAX-ACCESS read-only
    STATUS current
   DESCRIPTION
            "A count of the number of times a REGISTER MPCP frame
            transmission occurs.
            Increment the counter by one for each REGISTER MPCP
            frame transmitted as defined in [802.3ah], clause 64.
            This object is applicable for an OLT and an ONU. At the
            OLT, it has a distinct value for each virtual interface.
            At the ONU, the value should be zero.
            Discontinuities of this counter can occur at
            re-initialization of the management system and at other
            times, as indicated by the value of the
            ifCounterDiscontinuityTime object of the Interface MIB
            module."
   REFERENCE
              "[802.3ah], 30.3.5.1.11."
    ::= { dot3MpcpStatEntry 13}
dot3MpcpRxRegister OBJECT-TYPE
```

Standards Track

[Page 47]

```
SYNTAX Counter64
   UNITS "frames"
   MAX-ACCESS read-only
    STATUS current
   DESCRIPTION
            "A count of the number of times a REGISTER MPCP frame
            reception occurs.
            Increment the counter by one for each REGISTER MPCP
            frame received as defined in [802.3ah], clause 64.
            This object is applicable for an OLT and an ONU. At the
            OLT, it has a distinct value for each virtual interface.
            At the OLT, the value should be zero.
            Discontinuities of this counter can occur at
            re-initialization of the management system and at other
            times, as indicated by the value of the
            ifCounterDiscontinuityTime object of the Interface MIB
            module."
   REFERENCE "[802.3ah], 30.3.5.1.16."
    ::= { dot3MpcpStatEntry 14}
-- Optical Multi Point Emulation (OMPEmulation)
-- managed object definitions
dot3OmpEmulationObjects OBJECT IDENTIFIER ::={dot3EponObjects 2}
dot3OmpEmulationTable OBJECT-TYPE
    SYNTAX SEQUENCE OF Dot3OmpEmulationEntry
    MAX-ACCESS not-accessible
    STATUS current
   DESCRIPTION
            "A table of dot3 OmpEmulation MIB objects. The table
            contain objects for the management of the OMPEmulation
            sublayer.
            Each object has a row for every virtual link denoted by
            the corresponding ifIndex.
            The LLID field, as defined in the [802.3ah], is a 2-byte
            register (15-bit field and a broadcast bit) limiting the
            number of virtual links to 32768. Typically the number
            of expected virtual links in a PON is like the number of
            ONUs, which is 32-64, plus an additional entry for
            broadcast LLID (with a value of Oxfff)."
    ::= { dot30mpEmulation0bjects 1 }
dot3OmpEmulationEntry OBJECT-TYPE
    SYNTAX Dot3OmpEmulationEntry
   MAX-ACCESS not-accessible
   STATUS current
   DESCRIPTION
```

Standards Track

[Page 48]

```
"An entry in the dot3 OmpEmulation table.
            Rows exist for an OLT interface and an ONU interface.
            A row in the table is denoted by the ifIndex of the link
            and it is created when the ifIndex is created.
            The rows in the table for an ONU interface are created
            at system initialization.
            The row in the table corresponding to the OLT ifIndex
            and the row corresponding to the broadcast virtual link
            are created at system initialization.
            A row in the table corresponding to the ifIndex of a
            virtual links is created when a virtual link is
            established (ONU registers) and deleted when the virtual
            link is deleted (ONU deregisters)."
    INDEX { ifIndex }
    ::= { dot30mpEmulationTable 1 }
   Dot3OmpEmulationEntry ::=
    SEQUENCE {
           dot30mpEmulationType
                                             INTEGER
    }
dot30mpEmulationType OBJECT-TYPE
   SYNTAX INTEGER {
           unknown(1),
           olt(2),
           onu(3)
   MAX-ACCESS read-only
    STATUS current
   DESCRIPTION
            "An object that indicates the mode of operation
            of the Reconciliation Sublayer for Point-to-Point
            Emulation (see [802.3ah], clause 65.1). unknown(1) value
            is assigned in initialization; true state or type is not
            yet known. olt(2) value is assigned when the sublayer is
            operating in OLT mode. onu(3) value is assigned when the
            sublayer is operating in ONU mode.
            This object is applicable for an OLT, with the same
            value for all virtual interfaces, and for an ONU."
    REFERENCE "[802.3ah], 30.3.7.1.2."
    ::= { dot30mpEmulationEntry 1}
dot3OmpEmulationStatTable OBJECT-TYPE
   SYNTAX SEQUENCE OF Dot3OmpEmulationStatEntry
   MAX-ACCESS not-accessible
   STATUS
           current
   DESCRIPTION
           "This table defines the list of statistics counters of
Khermosh
                           Standards Track
                                                              [Page 49]
```

[802.3ah], clause 65, OMPEmulation sublayer. Each object has a row for every virtual link denoted by the corresponding if Index. The LLID field, as defined in the [802.3ah], is a 2-byte register (15-bit field and a broadcast bit) limiting the number of virtual links to 32768. Typically the number of expected virtual links in a PON is like the number of ONUs, which is 32-64, plus an additional entry for broadcast LLID (with a value of 0xfff)." ::= { dot3OmpEmulationObjects 2} dot30mpEmulationStatEntry OBJECT-TYPE SYNTAX Dot30mpEmulationStatEntry MAX-ACCESS not-accessible STATUS current DESCRIPTION "An entry in the table of statistics counters of [802.3ah], clause 65, OMPEmulation sublayer. Rows exist for an OLT interface and an ONU interface. A row in the table is denoted by the ifIndex of the link and it is created when the ifIndex is created. The rows in the table for an ONU interface are created at system initialization. The row in the table corresponding to the OLT ifIndex and the row corresponding to the broadcast virtual link are created at system initialization. A row in the table corresponding to the ifIndex of a virtual links is created when a virtual link is established (ONU registers) and deleted when the virtual link is deleted (ONU deregisters)." INDEX { ifIndex} ::= { dot30mpEmulationStatTable 1 } Dot3OmpEmulationStatEntry::= SEQUENCE { dot30mpEmulationSLDErrors Counter64, dot30mpEmulationCRC8Errors Counter64, dot30mpEmulationBadLLID Counter64, dot30mpEmulationGoodLLID Counter64, dot30mpEmulationOnuPonCastLLID Counter64, dot30mpEmulationOltPonCastLLID Counter64, dot3OmpEmulationBroadcastBitNotOnuLlid Counter64, dot30mpEmulation0nuLLIDNotBroadcast Counter64, dot3OmpEmulationBroadcastBitPlusOnuLlid Counter64, dot3OmpEmulationNotBroadcastBitNotOnuLlid Counter64 }

dot3OmpEmulationSLDErrors OBJECT-TYPE

Khermosh

Standards Track

[Page 50]

```
SYNTAX Counter64
   UNITS "frames"
   MAX-ACCESS read-only
   STATUS current
   DESCRIPTION
            "A count of frames received that do not contain a valid
            SLD field as defined in [802.3ah], clause 65.1.3.3.1.
            This object is applicable for an OLT and an ONU. At the
            OLT, it has a distinct value for each virtual interface.
            Discontinuities of this counter can occur at
            re-initialization of the management system and at other
            times, as indicated by the value of the
            ifCounterDiscontinuityTime object of the Interface MIB
            module."
   REFERENCE "[802.3ah], 30.3.7.1.3."
    ::= { dot3OmpEmulationStatEntry 1}
dot30mpEmulationCRC8Errors OBJECT-TYPE
   SYNTAX Counter64
   UNITS
          "frames"
   MAX-ACCESS read-only
   STATUS current
   DESCRIPTION
           "A count of frames received that contain a valid SLD
            field, as defined in [802.3ah], clause 65.1.3.3.1, but do
            not pass the CRC-8 check as defined in [802.3ah], clause
            65.1.3.3.3.
            This object is applicable for an OLT and an ONU. At the
            OLT, it has a distinct value for each virtual interface.
            Discontinuities of this counter can occur at
            re-initialization of the management system and at other
            times, as indicated by the value of the
            ifCounterDiscontinuityTime object of the Interface MIB
            module."
   REFERENCE
              "[802.3ah], 30.3.7.1.4."
    ::= { dot3OmpEmulationStatEntry 2}
dot3OmpEmulationBadLLID OBJECT-TYPE
    SYNTAX Counter64
   UNITS "frames"
   MAX-ACCESS read-only
   STATUS current
   DESCRIPTION
            "A count of frames received that contain a valid SLD
            field, as defined in [802.3ah], clause 65.1.3.3.1, and
            pass the CRC-8 check, as defined in [802.3ah], clause
            65.1.3.3.3, but are discarded due to the LLID check as
            defined in [802.3ah], clause 65.1.3.3.2.
```

Standards Track

[Page 51]

[Page 52]

Khermosh

This object is applicable for an OLT and an ONU. At the OLT, it has a distinct value for each virtual interface. Discontinuities of this counter can occur at re-initialization of the management system and at other times, as indicated by the value of the ifCounterDiscontinuityTime object of the Interface MIB module." REFERENCE "[802.3ah], 30.3.7.1.8." ::= { dot30mpEmulationStatEntry 3} dot3OmpEmulationGoodLLID OBJECT-TYPE SYNTAX Counter64 UNITS "frames" MAX-ACCESS read-only STATUS current DESCRIPTION "A count of frames received that contain a valid SLD field, as defined in [802.3ah], clause 65.1.3.3.1, and pass the CRC-8 check as defined in [802.3ah], clause 65.1.3.3.3. This object is applicable for an OLT and an ONU. At the OLT, it has a distinct value for each virtual interface. Discontinuities of this counter can occur at re-initialization of the management system and at other times, as indicated by the value of the ifCounterDiscontinuityTime object of the Interface MIB module." REFERENCE "[802.3ah], 30.3.7.1.5." ::= { dot30mpEmulationStatEntry 4} dot30mpEmulationOnuPonCastLLID OBJECT-TYPE SYNTAX Counter64 UNITS "frames" MAX-ACCESS read-only STATUS current DESCRIPTION "A count of frames received that contain a valid SLD field, as defined in [802.3ah], clause 65.1.3.3.1, pass the CRC-8 check, as defined in [802.3ah], clause 65.1.3.3.3, and meet the rules of acceptance for an ONU defined in [802.3ah], clause 65.1.3.3.2. This object is applicable for an OLT and an ONU. At the OLT, it has a distinct value for each virtual interface. At the OLT, the value should be zero. Discontinuities of this counter can occur at re-initialization of the management system and at other times, as indicated by the value of the ifCounterDiscontinuityTime object of the Interface MIB

Standards Track

```
RFC 4837
```

```
module."
    REFERENCE "[802.3ah], 30.3.7.1.6."
    ::= { dot30mpEmulationStatEntry 5}
dot3OmpEmulationOltPonCastLLID OBJECT-TYPE
    SYNTAX Counter64
    UNITS
           "frames"
   MAX-ACCESS read-only
    STATUS current
    DESCRIPTION
            "A count of frames received that contain a valid SLD
            field, as defined in [802.3ah], clause 65.1.3.3.1,
            pass the CRC-8 check, as defined in [802.3ah], clause
             65.1.3.3.3, and meet the rules of acceptance for an
            OLT defined in [802.3ah], 65.1.3.3.2.
            This object is applicable for an OLT and an ONU. At the
            OLT, it has a distinct value for each virtual interface.
            At the ONU, the value should be zero.
            Discontinuities of this counter can occur at
            re-initialization of the management system and at other
            times, as indicated by the value of the
            ifCounterDiscontinuityTime object of the Interface MIB
            module."
  REFERENCE "[802.3ah], 30.3.7.1.7."
    ::= { dot30mpEmulationStatEntry 6}
dot30mpEmulationBroadcastBitNotOnuLlid OBJECT-TYPE
    SYNTAX Counter64
    UNITS "frames"
   MAX-ACCESS read-only
    STATUS current
   DESCRIPTION
            "A count of frames received that contain a valid SLD
            field, as defined in [802.3ah], clause
             65.1.3.3.1, pass the CRC-8 check, as defined in
            [802.3ah], clause 65.1.3.3.3, and contain the broadcast
            bit in the LLID and not the ONU's LLID (frame accepted)
            as defined in [802.3ah], clause 65.
            This object is applicable for an OLT and an ONU. At the
            OLT, it has a distinct value for each virtual interface.
            At the OLT, the value should be zero.
            Discontinuities of this counter can occur at
            re-initialization of the management system and at other
            times, as indicated by the value of the
            ifCounterDiscontinuityTime object of the Interface MIB
            module."
   ::= { dot30mpEmulationStatEntry 7}
```

Standards Track

[Page 53]

```
dot30mpEmulationOnuLLIDNotBroadcast OBJECT-TYPE
    SYNTAX Counter64
    UNITS
             "frames"
   MAX-ACCESS read-only
    STATUS current
   DESCRIPTION
            "A count of frames received that contain a valid SLD
            field, as defined in [802.3ah], clause
             65.1.3.3.1, pass the CRC-8 check, as defined in
            [802.3ah], clause 65.1.3.3.3, and contain the ONU's LLID
            as defined in [802.3ah], clause 65.
            This object is applicable for an OLT and an ONU. At the
            OLT, it has a distinct value for each virtual interface.
            At the OLT, the value should be zero.
            Discontinuities of this counter can occur at
            re-initialization of the management system and at other
            times, as indicated by the value of the
            ifCounterDiscontinuityTime object of the Interface MIB
            module."
   ::= { dot30mpEmulationStatEntry 8}
dot3OmpEmulationBroadcastBitPlusOnuLlid OBJECT-TYPE
    SYNTAX Counter64
              "frames"
   UNTTS
   MAX-ACCESS read-only
    STATUS current
   DESCRIPTION
            "A count of frames received that contain a valid SLD
            field, as defined in [802.3ah], clause
            65.1.3.3.1, pass the CRC-8 check, as defined in
            [802.3ah], clause 65.1.3.3.3, and contain the broadcast
            bit in the LLID and match the ONU's LLID (frame
            reflected) as defined in [802.3ah], clause 65.
            This object is applicable for an OLT and an ONU. At the
            OLT, it has a distinct value for each virtual interface.
            At the OLT, the value should be zero.
            Discontinuities of this counter can occur at
            re-initialization of the management system and at other
             times, as indicated by the value of the
             ifCounterDiscontinuityTime object of the Interface MIB
            module."
    ::= { dot30mpEmulationStatEntry 9}
dot3OmpEmulationNotBroadcastBitNotOnuLlid OBJECT-TYPE
    SYNTAX Counter64
    UNITS "frames"
   MAX-ACCESS read-only
   STATUS current
```

Standards Track

[Page 54]

```
DESCRIPTION
            "A count of frames received that contain a valid SLD
            field, as defined in [802.3ah], clause
             65.1.3.3.1, pass the CRC-8 check, as defined in
             [802.3ah], clause 65.1.3.3.3, and do not contain
             the ONU's LLID as defined in [802.3ah], clause 65.
            This object is applicable for an OLT and an ONU. At the
            OLT, it has a distinct value for each virtual interface.
            At the OLT, the value should be zero.
            Discontinuities of this counter can occur at
            re-initialization of the management system and at other
            times, as indicated by the value of the
             ifCounterDiscontinuityTime object of the Interface MIB
            module."
    ::= { dot30mpEmulationStatEntry 10}
-- FEC managed object definitions (30.5.1)
dot3EponFecObjects OBJECT IDENTIFIER ::={dot3EponObjects 3}
dot3EponFecTable OBJECT-TYPE
    SYNTAX SEQUENCE OF Dot3EponFecEntry
   MAX-ACCESS not-accessible
    STATUS current
   DESCRIPTION
            "A table of dot3 EPON FEC management objects.
            The entries in the table are control and status objects
            and statistic counters for the FEC layer.
            Each object has a row for every virtual link denoted by
            the corresponding if Index.
            The LLID field, as defined in the [802.3ah], is a 2-byte
            register (15-bit field and a broadcast bit) limiting the
            number of virtual links to 32768. Typically the number
            of expected virtual links in a PON is like the number of
            ONUs, which is 32-64, plus an additional entry for
            broadcast LLID (with a value of 0xfff)."
    ::= { dot3EponFecObjects 1 }
dot3EponFecEntry OBJECT-TYPE
    SYNTAX Dot3EponFecEntry
   MAX-ACCESS not-accessible
    STATUS current
   DESCRIPTION
            "An entry in the dot3 EPON FEC table.
            Rows exist for an OLT interface and an ONU interface.
            A row in the table is denoted by the ifIndex of the link
            and it is created when the ifIndex is created.
             The rows in the table for an ONU interface are created
```

Standards Track

[Page 55]

at system initialization. The row in the table corresponding to the OLT ifIndex and the row corresponding to the broadcast virtual link are created at system initialization. A row in the table corresponding to the ifIndex of a virtual links is created when a virtual link is established (ONU registers) and deleted when the virtual link is deleted (ONU deregisters)." INDEX { ifIndex} ::= { dot3EponFecTable 1 } Dot3EponFecEntry ::= SEQUENCE { dot3EponFecPCSCodingViolation Counter64, dot3EponFecAbility INTEGER, dot3EponFecMode INTEGER, dot3EponFecCorrectedBlocks Counter64, dot3EponFecUncorrectableBlocks Counter64, dot3EponFecBufferHeadCodingViolation Counter64 } dot3EponFecPCSCodingViolation OBJECT-TYPE SYNTAX Counter64 UNITS "octets" MAX-ACCESS read-only STATUS current DESCRIPTION "For a 100 Mbps operation, it is a count of the number of times an invalid code-group is received, other than the /H/ code-group. For a 1000 Mbps operation, it is a count of the number of times an invalid codegroup is received, other than the /V/ code-group. /H/ denotes a special 4b5b codeword of [802.3] 100 Mbps PCS layer (clause 24), and /V/ denotes a special 8b10b codeword of the [802.3] 1000 Mbps PCS layer (clause 36). This object is applicable for an OLT and an ONU. At the OLT, it has a distinct value for each virtual interface. Discontinuities of this counter can occur at re-initialization of the management system and at other times, as indicated by the value of the ifCounterDiscontinuityTime object of the Interface MIB module." REFERENCE "[802.3ah], 30.5.1.1.12." ::= { dot3EponFecEntry 1} dot3EponFecAbility OBJECT-TYPE SYNTAX INTEGER { unknown(1),

Khermosh

Standards Track

[Page 56]

```
RFC 4837
```

```
supported(2),
           unsupported(3)
   MAX-ACCESS read-only
    STATUS current
    DESCRIPTION
            "An object that indicates the support of operation of the
            optional FEC sublayer of the 1000BASE-PX PHY specified
            in [802.3ah], clause 65.2.
            unknown(1) value is assigned in the initialization, for non
            FEC support state or type not yet known. unsupported(3)
            value is assigned when the sublayer is not supported.
            supported(2) value is assigned when the sublayer is
             supported.
            This object is applicable for an OLT, with the same
            value for all virtual interfaces, and for an ONU.
            The FEC counters will have a zero value when the
             interface is not supporting FEC.
            The counters:
             dot3EponFecPCSCodingViolation - not affected by FEC
             ability.
             dot3EponFecCorrectedBlocks - has a zero value when
              dot3EponFecAbility is unknown(1) and unsupported(3).
             dot3EponFecUncorrectableBlocks - has a zero value when
              dot3EponFecAbility is unknown(1) and unsupported(3).
             dot3EponFecBufferHeadCodingViolation - has a zero value
              when dot3EponFecAbility is unknown(1) and
              unsupported(3)."
   REFERENCE "[802.3ah], 30.5.1.1.13."
    ::= { dot3EponFecEntry 2}
dot3EponFecMode OBJECT-TYPE
   SYNTAX INTEGER {
           unknown(1),
           disabled(2),
           enabled(3)
    }
    MAX-ACCESS read-write
    STATUS current
   DESCRIPTION
            "An object that defines the mode of operation of the
            optional FEC sublayer of the 1000BASE-PX PHY, specified
            in [802.3ah], clause 65.2, and reflects its state.
            A GET operation returns the current mode of operation
            of the PHY. A SET operation changes the mode of
            operation of the PHY to the indicated value.
            unknown(1) value is assigned in the initialization for non
              FEC support state or type not yet known.
Khermosh
                           Standards Track
                                                               [Page 57]
```

```
disabled(2) value is assigned when the FEC sublayer is
               operating in disabled mode.
            enabled(3) value is assigned when the FEC sublayer is
               operating in FEC mode.
            The write operation is not restricted in this document
            and can be done at any time. Changing dot3EponFecMode
             state can lead to disabling the Forward Error Correction
            on the respective interface, which can lead to a
            degradation of the optical link, and therefore may lead
            to an interruption of service for the users connected to
            the respective EPON interface.
            This object is applicable for an OLT and an ONU. At the
            OLT, it has a distinct value for each virtual interface.
            The counting of
             the FEC counters will stop when the FEC of the interface
             is disabled.
            The counters:
             dot3EponFecPCSCodingViolation - not affected by FEC
             mode.
             dot3EponFecCorrectedBlocks - stops counting when
             Rx_FEC is not enabled. (unknown(1) and disabled(2)).
             dot3EponFecUncorrectableBlocks - stops counting when
             Rx_FEC is not enabled (unknown(1) and disabled(2)).
             dot3EponFecBufferHeadCodingViolation - stops counting
             when Rx_FEC is not enabled (unknown(1) and
             disabled(2)).
             The object:
             dot3EponFecAbility - indicates the FEC ability and
             is not affected by the dot3EponFecMode object."
   REFERENCE "[802.3ah], 30.5.1.1.14."
   DEFVAL { unknown }
    ::= { dot3EponFecEntry 3}
dot3EponFecCorrectedBlocks OBJECT-TYPE
    SYNTAX Counter64
   MAX-ACCESS read-only
    STATUS current
   DESCRIPTION
            "For 10PASS-TS, 2BASE-TL, and 1000BASE-PX PHYs, it is a
            count of corrected FEC blocks. This counter will not
             increment for other PHY Types. Increment the counter by
            one for each received block that is corrected by the FEC
            function in the PHY.
            This object is applicable for an OLT and an ONU. At the
            OLT, it has a distinct value for each virtual interface.
            Discontinuities of this counter can occur at
            re-initialization of the management system and at other
            times, as indicated by the value of the
Khermosh
                           Standards Track
                                                               [Page 58]
```

```
ifCounterDiscontinuityTime object of the Interface MIB
            module."
    REFERENCE "[802.3ah], 30.5.1.1.15."
    ::= { dot3EponFecEntry 4}
dot3EponFecUncorrectableBlocks OBJECT-TYPE
    SYNTAX Counter64
   MAX-ACCESS read-only
    STATUS current
   DESCRIPTION
            "For 10PASS-TS, 2BASE-TL, and 1000BASE-PX PHYs, it is a
            count of uncorrectable FEC blocks. This counter will not
            increment for other PHY Types. Increment the counter by
            one for each FEC block that is determined to be
            uncorrectable by the FEC function in the PHY.
            This object is applicable for an OLT and an ONU. At the
            OLT, it has a distinct value for each virtual interface.
            Discontinuities of this counter can occur at
            re-initialization of the management system and at other
            times, as indicated by the value of the
            ifCounterDiscontinuityTime object of the Interface MIB
            module."
              "[802.3ah], 30.5.1.1.16."
   REFERENCE
    ::= { dot3EponFecEntry 5}
dot3EponFecBufferHeadCodingViolation OBJECT-TYPE
    SYNTAX Counter64
    UNITS
              "octets"
   MAX-ACCESS read-only
    STATUS current
   DESCRIPTION
            "For a 1000 Mbps operation, it is a count of the number of
            invalid code-group received directly from the link. The
            value has a meaning only in 1000 Mbps mode and it is
            zero otherwise.
            This object is applicable for an OLT and an ONU. At the
            OLT, it has a distinct value for each virtual interface.
            Discontinuities of this counter can occur at
            re-initialization of the management system and at other
            times, as indicated by the value of the
            ifCounterDiscontinuityTime object of the Interface MIB
            module."
    ::= { dot3EponFecEntry 6}
-- ExtendedPackage managed object definitions
dot3ExtPkgObjects OBJECT IDENTIFIER ::={dot3EponObjects 4}
```

Standards Track

[Page 59]

dot3ExtPkgControlObjects OBJECT IDENTIFIER ::= { dot3ExtPkgObjects 1} dot3ExtPkgControlTable OBJECT-TYPE SYNTAX SEQUENCE OF Dot3ExtPkgControlEntry MAX-ACCESS not-accessible STATUS current DESCRIPTION "A table of Extended package Control management objects. Entries in the table are control and status indication objects of an EPON interface, which are gathered in an extended package as an addition to the objects based on the [802.3ah], clause 30, attributes. Each object has a row for every virtual link denoted by the corresponding ifIndex. The LLID field, as defined in the [802.3ah], is a 2-byte register (15-bit field and a broadcast bit) limiting the number of virtual links to 32768. Typically the number of expected virtual links in a PON is like the number of ONUs, which is 32-64, plus an additional entry for broadcast LLID (with a value of 0xfff)." ::= { dot3ExtPkgControlObjects 1 } dot3ExtPkgControlEntry OBJECT-TYPE SYNTAX Dot3ExtPkgControlEntry MAX-ACCESS not-accessible STATUS current DESCRIPTION "An entry in the Extended package Control table. Rows exist for an OLT interface and an ONU interface. A row in the table is denoted by the ifIndex of the link and it is created when the ifIndex is created. The rows in the table for an ONU interface are created at system initialization. The row in the table corresponding to the OLT ifIndex and the row corresponding to the broadcast virtual link are created at system initialization. A row in the table corresponding to the ifIndex of a virtual links is created when a virtual link is established (ONU registers) and deleted when the virtual link is deleted (ONU deregisters)." INDEX { ifIndex} ::= { dot3ExtPkgControlTable 1 } Dot3ExtPkgControlEntry ::= SEQUENCE { dot3ExtPkgObjectReset INTEGER, TruthValue, dot3ExtPkgObjectPowerDown dot3ExtPkgObjectNumberOfLLIDs Unsigned32,

Khermosh

Standards Track

[Page 60]

```
dot3ExtPkgObjectFecEnabled
                                                 INTEGER,
    dot3ExtPkgObjectReportMaximumNumQueues
                                                Unsigned32,
    dot3ExtPkgObjectRegisterAction
                                                 INTEGER
    }
dot3ExtPkgObjectReset OBJECT-TYPE
    SYNTAX INTEGER {
           running(1),
           reset(2)
    }
    MAX-ACCESS read-write
    STATUS current
   DESCRIPTION
            "This object is used to reset the EPON interface. The
            interface may be unavailable while the reset occurs and
            data may be lost.
            Setting this object to running(1) will cause the
            interface to enter into running mode. Setting this
            object to reset(2) will cause the interface to go into
            reset mode. When getting running(1), the interface is in
            running mode. When getting reset(2), the interface is in
            reset mode.
            The write operation is not restricted in this document
            and can be done at any time. Changing
            dot3ExtPkgObjectReset state can lead to a reset of the
            respective interface, leading to an interruption of
            service for the users connected to the respective EPON
            interface.
            This object is applicable for an OLT and an ONU. At the
            OLT, it has a distinct value for each virtual interface.
            A reset for a specific virtual interface resets only
            this virtual interface and not the physical interface.
            Thus, a virtual link that is malfunctioning can be
            reset without affecting the operation of other virtual
            interfaces.
            The reset can cause Discontinuities in the values of the
            counters of the interface, similar to re-initialization
            of the management system. Discontinuity should be
             indicated by the ifCounterDiscontinuityTime object of
            the Interface MIB module."
   DEFVAL { running }
    ::= { dot3ExtPkgControlEntry 1 }
dot3ExtPkgObjectPowerDown OBJECT-TYPE
    SYNTAX TruthValue
   MAX-ACCESS read-write
   STATUS current
   DESCRIPTION
```

Standards Track

[Page 61]

"This object is used to power down the EPON interface. The interface may be unavailable while the power down occurs and data may be lost. Setting this object to true(1) will cause the interface to enter into power down mode. Setting this object to false(2) will cause the interface to go out of power down mode. When getting true(1), the interface is in power down mode. When getting false(2), the interface is not in power down mode. The write operation is not restricted in this document and can be done at any time. Changing dot3ExtPkgObjectPowerDown state can lead to a power down of the respective interface, leading to an interruption of service of the users connected to the respective EPON interface. This object is applicable for an OLT and an ONU. At the OLT, it has a distinct value for each virtual interface. A power down/up of a specific virtual interface affects only the virtual interface and not the physical interface. Hence a virtual link, which needs a certain handling, can be powered down and then powered up without disrupting the operation of other virtual interfaces. The object is relevant when the admin state of the interface is active as set by the dot3MpcpAdminState." DEFVAL { false } ::= { dot3ExtPkgControlEntry 2 } dot3ExtPkgObjectNumberOfLLIDs OBJECT-TYPE SYNTAX Unsigned32 MAX-ACCESS read-only STATUS current DESCRIPTION "A read only object that indicates the number of registered LLIDs. The initialization value is 0. This object is applicable for an OLT with the same value for all virtual interfaces and for an ONU. The LLID field, as defined in the [802.3ah], is a 2-byte register (15-bit field and a broadcast bit) limiting the number of virtual links to 32768. Typically the number of expected virtual links in a PON is like the number of ONUs, which is 32-64, plus an additional entry for broadcast LLID (with a value of 0xffff). At the ONU the number of LLIDs for an interface is one." ::= { dot3ExtPkgControlEntry 3 } dot3ExtPkgObjectFecEnabled OBJECT-TYPE SYNTAX INTEGER { noFecEnabled(1),

Khermosh

Standards Track

[Page 62]

```
fecTxEnabled(2),
        fecRxEnabled(3),
        fecTxRxEnabled(4)
}
MAX-ACCESS read-write
STATUS current
DESCRIPTION
       "An object defining the FEC mode of operation of the
        interface, and indicating its state. The modes defined in
        this object are extensions to the FEC modes defined in
        the dot3EponFecMode object.
        When noFECEnabled(1), the interface does not enable FEC
        mode.
        When fecTxEnabled(2), the interface enables the FEC
        transmit mode.
        When fecRxEnabled(3), the interface enables the FEC
        receive mode.
        When fecTxRxEnabled(4), the interface enables the FEC
        transmit and receive mode.
        This object is applicable for an OLT and an ONU. At the
        OLT, it has a distinct value for each virtual interface.
        The FEC counters are referring to the receive path. The
        FEC counters will stop when the FEC receive mode of the
        interface is disabled, as defined by fecRxEnabled(3)
        and fecTxRxEnabled(4) values.
        The counters:
         dot3EponFecPCSCodingViolation - not affected by FEC
         mode.
         dot3EponFecCorrectedBlocks - stops counting when
         Rx_FEC is not enabled (noFecEnabled(1) and
         fecTxEnabled(2)).
         dot3EponFecUncorrectableBlocks - stops counting when
         Rx_FEC is not enabled (noFecEnabled(1) and
         fecTxEnabled(2)).
         dot3EponFecBufferHeadCodingViolation - stops counting
         when Rx_FEC is not enabled (noFecEnabled(1) and
         fecTxEnabled(2)).
        The objects:
         dot3EponFecAbility - indicates the FEC ability and is
         not affected by the FEC mode.
         dot3EponFecMode - indicates the FEC mode for combined RX
         and TX.
        The write operation is not restricted in this document
        and can be done at any time. Changing
        dot3ExtPkgObjectFecEnabled state can lead to disabling
        the Forward Error Correction on the respective interface,
        which can lead to a degradation of the optical link, and
        therefore may lead to an interruption of service for the
```

Standards Track

[Page 63]

```
users connected to the respective EPON interface."
   DEFVAL { noFecEnabled }
    ::= { dot3ExtPkgControlEntry 4 }
dot3ExtPkgObjectReportMaximumNumQueues OBJECT-TYPE
    SYNTAX Unsigned32 (0..7)
   MAX-ACCESS read-only
    STATUS current
    DESCRIPTION
            "An object, that defines the maximal number of queues in
            the REPORT message as defined in [802.3ah], clause 64. For
             further information please see the description of the
             queue table.
             This object is applicable for an OLT and an ONU. At the
             OLT, it has a distinct value for each virtual interface."
    DEFVAL \{0\}
    ::= { dot3ExtPkgControlEntry 5 }
dot3ExtPkgObjectRegisterAction OBJECT-TYPE
    SYNTAX INTEGER {
           none(1),
           register(2),
           deregister(3),
           reregister(4)
    }
    MAX-ACCESS read-write
    STATUS current
    DESCRIPTION
           "An object configuring the registration state of an
           interface, and indicating its registration state.
            Write operation changes the registration state to its new
            value.
            Read operation returns the value of the state.
            The registration state is reflected in this object and in
            the dot3MpcpRegistrationState object.
            none(1) indicates an unknown state,
            register(2) indicates a registered LLID,
            deregister(3) indicates a deregistered LLID,
            reregister(4) indicates an LLID that is reregistering.
            The following list describes the operation of the
            interface, as specified in the [802.3ah], when a write
            operation is setting a value.
            none(1) - not doing any action.
             register(2) - registering an LLID that has been requested
             for registration (The LLID is in registering mode.
               dot3MpcpRegistrationState - registering(2) ).
               deregister(3) - deregisters an LLID that is registered
                 (dot3MpcpRegistrationState - registered(3) ).
```

Standards Track

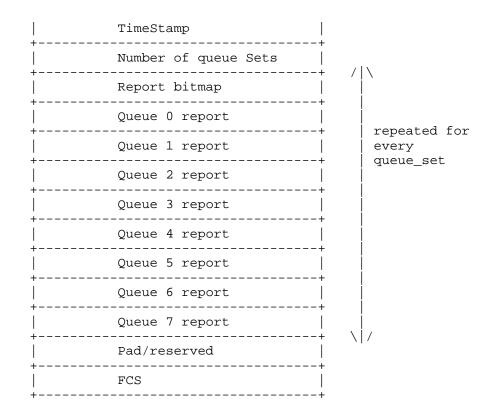
[Page 64]

reregister(4) - reregister an LLID that is registered (dot3MpcpRegistrationState - registered(3) ). The behavior of an ONU and OLT interfaces, at each one of the detailed operation at each state, is described in the registration state machine of figure 64-22, [802.3ah]. This object is applicable for an OLT and an ONU. At the OLT, it has a distinct value for each virtual interface. The write operation is not restricted in this document and can be done at any time. Changing dot3ExtPkgObjectRegisterAction state can lead to a change in the registration state of the respective interface leading to a deregistration and an interruption of service of the users connected to the respective EPON interface." DEFVAL { none } ::= { dot3ExtPkgControlEntry 6 } dot3ExtPkgQueueTable OBJECT-TYPE SYNTAX SEQUENCE OF Dot3ExtPkgQueueEntry MAX-ACCESS not-accessible STATUS current DESCRIPTION "A table of the extended package objects for queue management. The [802.3ah] MPCP defines a report message of the occupancy of the transmit queues for the feedback BW request from the ONUs. These queues serve the uplink transmission of the ONU and data is gathered there until the ONU is granted for transmission. The management table of the queues is added here mainly to control the reporting and to gather some statistics of their operation. This table is not duplicating existing management objects of bridging queues, specified in [802.1d], since the existence of a dedicated transmit queuing mechanism is implied in the [802.3ah], and the ONU may be a device that is not a bridge with embedded bridging queues. The format of the REPORT message, as specified in [802.3], is presented below: +-----+ Destination Address +----+ Source Address +----+ Length/Type -----+ OpCode +----+

Khermosh

Standards Track

[Page 65]



The 'Queue report' field reports the occupancy of each uplink transmission queue.

The number of queue sets defines the number of the reported sets, as would be explained in the description of the dot3ExtPkgQueueSetsTable table. For each set the report bitmap defines which queue is present in the report, meaning that although the MPCP REPORT message can report up to 8 queues in a REPORT message, the actual number is flexible. The Queue table has a variable size that is limited by the dot3ExtPkgObjectReportMaximumNumQueues object, as an ONU can have fewer queues to report. The entries in the table are control and status indication objects for managing the queues of an EPON interface that are gathered in an extended package as an addition to the objects that are based on the [802.3ah] attributes. Each object has a row for every virtual link and for every queue in the report. The LLID field, as defined in the [802.3ah], is a 2-byte register (15-bit field and a broadcast bit) limiting the

Khermosh

Standards Track

[Page 66]

```
number of virtual links to 32768. Typically the number
            of expected virtual links in a PON is like the number of
            ONUs, which is 32-64, plus an additional entry for
            broadcast LLID (with a value of 0xfff).
            The number of queues is between 0 and 7 and limited by
            dot3ExtPkgObjectReportMaximumNumQueues."
    ::= { dot3ExtPkgControlObjects 2 }
dot3ExtPkgQueueEntry OBJECT-TYPE
   SYNTAX Dot3ExtPkqQueueEntry
   MAX-ACCESS not-accessible
   STATUS current
   DESCRIPTION
           "An entry in the Extended package Queue table. At the
            OLT, the rows exist for each ifIndex and dot3QueueIndex.
            At the ONU, rows exist for the single ifIndex for each
            dot3OueueIndex.
            Rows in the table are created when the ifIndex of the
            link is created. A set of rows per queue are added for
            each ifIndex, denoted by the dot3QueueIndex.
            A set of rows per queue in the table, for an ONU
            interface, are created at the system initialization.
            A set of rows per queue in the table, corresponding to
            the OLT ifIndex and a set of rows per queue
            corresponding to the broadcast virtual link, are
            created at the system initialization.
            A set of rows per queue in the table, corresponding to
            the ifIndex of a virtual link, are created when the
            virtual link is established (ONU registers), and deleted
            when the virtual link is deleted (ONU deregisters)."
   INDEX { ifIndex, dot3QueueIndex }
   ::= { dot3ExtPkgQueueTable 1 }
Dot3ExtPkgQueueEntry ::=
   SEQUENCE {
    dot3QueueIndex
                                                Unsigned32,
    dot3ExtPkgObjectReportNumThreshold
                                                Unsigned32,
    dot3ExtPkgObjectReportMaximumNumThreshold Unsigned32,
    dot3ExtPkgStatTxFramesQueue
                                                Counter64,
    dot3ExtPkqStatRxFramesQueue
                                                Counter64,
    dot3ExtPkgStatDroppedFramesQueue
                                                Counter64
    }
dot3QueueIndex OBJECT-TYPE
   SYNTAX Unsigned32 (0..7)
   MAX-ACCESS not-accessible
   STATUS current
   DESCRIPTION
```

Khermosh

Standards Track

[Page 67]

"An object that identifies an index for the queue table reflecting the queue index of the queues that are reported in the MPCP REPORT message as defined in [802.3ah], clause 64. The number of queues is between 0 and 7, and limited by dot3ExtPkgObjectReportMaximumNumQueues." ::= { dot3ExtPkgQueueEntry 1 } dot3ExtPkgObjectReportNumThreshold OBJECT-TYPE SYNTAX Unsigned32 (0..7) MAX-ACCESS read-write STATUS current DESCRIPTION "An object that defines the number of thresholds for each queue in the REPORT message as defined in [802.3ah], clause 64. Each queue\_set reporting will provide information on the queue occupancy of frames below the matching Threshold. Read operation reflects the number of thresholds. Write operation sets the number of thresholds for each queue. The write operation is not restricted in this document and can be done at any time. Value cannot exceed the maximal value defined by the dot3ExtPkgObjectReportMaximumNumThreshold object. Changing dot3ExtPkgObjectReportNumThreshold can lead to a change in the reporting of the ONU interface and therefore to a change in the bandwidth allocation of the respective interface. This change may lead a degradation or an interruption of service of the users connected to the respective EPON interface. This object is applicable for an OLT and an ONU. At the OLT, it has a distinct value for each virtual interface and for each queue. At the ONU, it has a distinct value for each queue." DEFVAL  $\{0\}$ ::= { dot3ExtPkgQueueEntry 2 } dot3ExtPkgObjectReportMaximumNumThreshold OBJECT-TYPE SYNTAX Unsigned32 (0..7) MAX-ACCESS read-only STATUS current DESCRIPTION "An object, that defines the maximal number of thresholds for each queue in the REPORT message as defined in [802.3ah], clause 64. Each queue\_set reporting will provide information on the queue occupancy of frames below the matching Threshold.

Khermosh

Standards Track

[Page 68]

This object is applicable for an OLT and an ONU. At the OLT, it has a distinct value for each virtual interface and for each queue. At the ONU, it has a distinct value for each queue." DEFVAL  $\{0\}$ ::= { dot3ExtPkgQueueEntry 3 } dot3ExtPkgStatTxFramesQueue OBJECT-TYPE SYNTAX Counter64 UNITS "frames" MAX-ACCESS read-only STATUS current DESCRIPTION "A count of the number of times a frame transmission occurs from the corresponding 'Queue'. Increment the counter by one for each frame transmitted, which is an output of the 'Queue'. The 'Queue' marking matches the REPORT MPCP message Queue field as defined in [802.3ah], clause 64. This object is applicable for an OLT and an ONU. At the OLT, it has a distinct value for each virtual interface and for each queue. At the ONU, it has a distinct value for each queue. At the OLT the value should be zero. Discontinuities of this counter can occur at re-initialization of the management system and at other times, as indicated by the value of the ifCounterDiscontinuityTime object of the Interface MIB module." ::= { dot3ExtPkgQueueEntry 4} dot3ExtPkgStatRxFramesQueue OBJECT-TYPE SYNTAX Counter64 UNITS "frames" MAX-ACCESS read-only STATUS current DESCRIPTION "A count of the number of times a frame reception occurs from the corresponding 'Queue'. Increment the counter by one for each frame received, which is an input to the corresponding 'Queue'. The 'Queue' marking matches the REPORT MPCP message Queue field as defined in [802.3ah], clause 64. This object is applicable for an OLT and an ONU. At the OLT, it has a distinct value for each virtual interface and for each queue. At the ONU, it has a distinct value for each queue. Discontinuities of this counter can occur at

Khermosh

Standards Track

[Page 69]

re-initialization of the management system and at other times, as indicated by the value of the ifCounterDiscontinuityTime object of the Interface MIB module." ::= { dot3ExtPkgQueueEntry 5} dot3ExtPkgStatDroppedFramesQueue OBJECT-TYPE SYNTAX Counter64 UNITS "frames" MAX-ACCESS read-only STATUS current DESCRIPTION "A count of the number of times a frame drop occurs from the corresponding 'Queue'. Increment the counter by one for each frame dropped from the corresponding 'Queue'. The 'Queue' marking matches the REPORT MPCP message Queue field as defined in [802.3ah], clause 64. This object is applicable for an OLT and an ONU. At the OLT, it has a distinct value for each virtual interface and for each queue. At the ONU, it has a distinct value for each queue. At the OLT, the value should be zero. Discontinuities of this counter can occur at re-initialization of the management system and at other times, as indicated by the value of the ifCounterDiscontinuityTime object of the Interface MIB module." ::= { dot3ExtPkgQueueEntry 6} dot3ExtPkgQueueSetsTable OBJECT-TYPE SYNTAX SEQUENCE OF Dot3ExtPkgQueueSetsEntry MAX-ACCESS not-accessible STATUS current DESCRIPTION "A table of Extended package objects used for the management of the queue\_sets. Entries are control and status indication objects of an EPON interface, which are gathered in an extended package as an addition to the objects based on the [802.3ah] attributes. The objects in this table are specific for the queue\_sets, which are reported in the MPCP REPORT message as defined in [802.3ah], clause 64. The [802.3ah] MPCP defines a report message of the occupancy of the transmit queues for the feedback BW request from the ONUs. These queues serve the uplink transmission of the ONU and data is gathered there until the ONU is granted for transmission.

Khermosh

Standards Track

[Page 70]

The management table of the queues\_sets is added here mainly to control the reporting and to gather some statistics of their operation. This table is not duplicating existing management objects of bridging queues, specified in [802.1d], since the existence of a dedicated transmit queuing mechanism is implied in the [802.3ah], and the ONU may be a device that is not a bridge with embedded bridging queues. The format of the REPORT message, as specified in [802.3], is presented below: +----+ Destination Address +-----+ Source Address +----+ Length/Type +----+ OpCode +----+ TimeStamp ----+ Number of queue Sets +-----+ / | \ Report bitmap -----+ Queue 0 report -----+ | repeated for | Queue 1 report every +----+ queue\_set 1 Queue 2 report +-----+ Queue 3 report -----+ Queue 4 report +----+ Queue 5 report +-----+ Queue 6 report +----+ Queue 7 report +----+  $\backslash | /$ Pad/reserved +-----+ FCS +----+

As can be seen from the message format, the ONU interface reports of the status of up to 8 queues

Khermosh

Standards Track

[Page 71]

and it can report in a single MPCP REPORT message of a few sets of queues. The number of queue\_sets defines the number of the reported sets, and it can reach a value of up to 8. It means that an ONU can hold a variable number of sets between 0 and 7. The dot3ExtPkgQueueSetsTable table has a variable queue\_set size that is limited by the dot3ExtPkgObjectReportMaximumNumThreshold object as an ONU can have fewer queue\_sets to report. The 'Queue report' field reports the occupancy of each uplink transmission queue. The queue\_sets can be used to report the occupancy of the queues in a few levels as to allow granting, in an accurate manner, of only part of the data available in the queues. A Threshold is defined for each queue\_set to define the level of the queue that is counted for the report of the occupancy. The threshold is reflected in the queue\_set table by the dot3ExtPkgObjectReportThreshold object. For each queue set, the report bitmap defines which queues are present in the report, meaning that although the MPCP REPORT message can report of up to 8 queues in a REPORT message, the actual number is flexible. The dot3ExtPkgQueueSetsTable table has a variable queue size that is limited by the dot3ExtPkgObjectReportMaximumNumQueues object as an ONU can have fewer queues to report. Each object has a row for every virtual link, for each queue in the report and for each queue\_set in the queue. The LLID field, as defined in the [802.3ah], is a 2-byte register (15-bit field and a broadcast bit) limiting the number of virtual links to 32768. Typically the number of expected virtual links in a PON is like the number of ONUs, which is 32-64, plus an additional entry for broadcast LLID (with a value of 0xffff). The number of queues is between 0 and 7 and limited by dot3ExtPkgObjectReportMaximumNumQueues. The number of queues\_sets is between 0 and 7 and limited by dot3ExtPkgObjectReportMaximumNumThreshold." ::= { dot3ExtPkgControlObjects 3 } dot3ExtPkgQueueSetsEntry OBJECT-TYPE SYNTAX Dot3ExtPkgQueueSetsEntry MAX-ACCESS not-accessible STATUS current

DESCRIPTION

"An entry in the Extended package queue\_set table. At

Khermosh

Standards Track

[Page 72]

the OLT, the rows exist for each ifIndex, dot3QueueSetQueueIndex and dot3QueueSetIndex. At the ONU, rows exist for the single ifIndex, for each dot3QueueSetQueueIndex and dot3QueueSetIndex. Rows in the table are created when the ifIndex of the link is created. A set of rows per queue and per queue\_set are added for each ifIndex, denoted by dot3QueueSetIndex and dot3QueueSetQueueIndex. A set of rows per queue and per queue\_set in the table, for an ONU interface are created at system initialization. A set of rows per queue and per queue\_Set in the table, corresponding to the OLT ifIndex and a set of rows per queue and per queue\_set, corresponding to the broadcast virtual link, are created at system initialization. A set of rows per queue and per queue\_set in the table, corresponding to the ifIndex of a virtual link are created when the virtual link is established (ONU registers) and deleted when the virtual link is deleted (ONU deregisters)." INDEX { ifIndex, dot3QueueSetQueueIndex,dot3QueueSetIndex} ::= { dot3ExtPkgQueueSetsTable 1 } Dot3ExtPkgQueueSetsEntry ::= SEQUENCE { dot3QueueSetQueueIndex Unsigned32, dot3QueueSetIndex Unsigned32, dot3ExtPkgObjectReportThreshold Unsigned32 } dot3QueueSetQueueIndex OBJECT-TYPE SYNTAX Unsigned32 (0..7) MAX-ACCESS not-accessible STATUS current DESCRIPTION "An object that identifies the queue index for the dot3ExtPkgQueueSetsTable table. The queues are reported in the MPCP REPORT message as defined in [802.3ah], clause 64. The number of queues is between 0 and 7, and limited by dot3ExtPkgObjectReportMaximumNumQueues. Value corresponds to the dot3QueueIndex of the queue table." ::= { dot3ExtPkgQueueSetsEntry 1 } dot3QueueSetIndex OBJECT-TYPE SYNTAX Unsigned32 (0..7)

Khermosh

Standards Track

[Page 73]

July 2007

```
MAX-ACCESS not-accessible
    STATUS current
   DESCRIPTION
            "An object that identifies the queue_set index for the
            dot3ExtPkgQueueSetsTable table. The queues are reported
             in the MPCP REPORT message as defined in [802.3ah],
             clause 64.
             The number of queues_sets is between 0 and 7, and
             limited by dot3ExtPkgObjectReportMaximumNumThreshold."
    ::= { dot3ExtPkqQueueSetsEntry 2 }
    dot3ExtPkgObjectReportThreshold OBJECT-TYPE
    SYNTAX Unsigned32
    UNITS "TQ (16nsec)"
   MAX-ACCESS read-write
    STATUS current
   DESCRIPTION
            "An object that defines the value of a threshold report
            for each queue_set in the REPORT message as defined in
             [802.3ah], clause 64. The number of sets for each queue
             is dot3ExtPkgObjectReportNumThreshold.
             In the REPORT message, each queue_set reporting will
             provide information on the occupancy of the queues for
             frames below the matching Threshold.
             The value returned shall be in Time quanta (TQ), which
             is 16nsec or 2 octets increments.
             Read operation provides the threshold value. Write
             operation sets the value of the threshold.
             The write operation is not restricted in this document
             and can be done at any time. Changing
             dot3ExtPkgObjectReportThreshold can lead to a change in
             the reporting of the ONU interface and therefore to a
             change in the bandwidth allocation of the respective
             interface. This change may lead a degradation or an
             interruption of service for the users connected to the
             respective EPON interface.
             This object is applicable for an OLT and an ONU. At the
             OLT, it has a distinct value for each virtual interface,
             for each queue and for each queue_set. At the ONU, it has
             a distinct value for each queue and for each queue_set."
   DEFVAL \{0\}
    ::= { dot3ExtPkgQueueSetsEntry 3 }
--Optical Interface status tables
dot3ExtPkgOptIfTable OBJECT-TYPE
    SYNTAX
              SEQUENCE OF Dot3ExtPkgOptIfEntry
   MAX-ACCESS not-accessible
```

Khermosh

Standards Track

[Page 74]

```
STATUS
             current
   DESCRIPTION
            "This table defines the control and status indication
            objects for the optical interface of the EPON interface.
             Each object has a row for every virtual link denoted by
             the corresponding ifIndex.
             The LLID field, as defined in the [802.3ah], is a 2-byte
             register (15-bit field and a broadcast bit) limiting the
             number of virtual links to 32768. Typically the number
             of expected virtual links in a PON is like the number of
            ONUs, which is 32-64, plus an additional entry for
            broadcast LLID (with a value of 0xffff).
            Although the optical interface is a physical interface,
             there is a row in the table for each virtual interface.
             The reason for having a separate row for each virtual
             link is that the OLT has a separate link for each one of
             the ONUs. For instance, ONUs could be in different
             distances with different link budgets and different
             receive powers, therefore having different power alarms.
             It is quite similar to a case of different physical
             interfaces."
    ::= { dot3ExtPkgControlObjects 5}
dot3ExtPkgOptIfEntry OBJECT-TYPE
    SYNTAX Dot3ExtPkgOptIfEntry
   MAX-ACCESS not-accessible
    STATUS
           current
    DESCRIPTION
            "An entry in the optical interface table of the EPON
            interface.
            Rows exist for an OLT interface and an ONU interface.
            A row in the table is denoted by the ifIndex of the link
             and it is created when the ifIndex is created.
             The rows in the table for an ONU interface are created
            at system initialization.
            The row in the table corresponding to the OLT ifIndex
            and the row corresponding to the broadcast virtual link
            are created at system initialization.
            A row in the table corresponding to the ifIndex of a
            virtual links is created when a virtual link is
            established (ONU registers) and deleted when the virtual
            link is deleted (ONU deregisters)."
    INDEX
              { ifIndex }
    ::= { dot3ExtPkgOptIfTable 1 }
Dot3ExtPkgOptIfEntry ::=
   SEQUENCE {
    dot3ExtPkgOptIfSuspectedFlag TruthValue,
```

Standards Track

[Page 75]

dot3ExtPkgOptIfInputPower Integer32, dot3ExtPkgOptIfLowInputPower Integer32, dot3ExtPkgOptIfHighInputPower Integer32, dot3ExtPkgOptIfLowerInputPowerThreshold Integer32, dot3ExtPkgOptIfUpperInputPowerThreshold Integer32, dot3ExtPkgOptIfOutputPower Integer32, dot3ExtPkgOptIfHighOutputPower Integer32, Integer32, dot3ExtPkgOptIfLowerOutputPowerThreshold Integer32, dot3ExtPkgOptIfUpperOutputPowerThreshold Integer32, dot3ExtPkgOptIfSignalDetectTruthValue,dot3ExtPkgOptIfTransmitAlarmTruthValue,dot3ExtPkgOptIfTransmitEnableTruthValue dot3ExtPkgOptIfSignalDetect TruthValue, TruthValue, ł dot3ExtPkgOptIfSuspectedFlag OBJECT-TYPE SYNTAX TruthValue MAX-ACCESS read-only STATUS current DESCRIPTION "This object is a reliability indication. If true, the data in this entry may be unreliable. This object is applicable for an OLT and an ONU. At the OLT, it has a distinct value for each virtual interface." ::= { dot3ExtPkgOptIfEntry 1 } dot3ExtPkgOptIfInputPower OBJECT-TYPE SYNTAX Integer32 UNITS "0.1 dbm" MAX-ACCESS read-only STATUS current DESCRIPTION "The optical power monitored at the input. This object is applicable for an OLT and an ONU. At the OLT, it has a distinct value for each virtual interface." ::= { dot3ExtPkgOptIfEntry 2 } dot3ExtPkgOptIfLowInputPower OBJECT-TYPE SYNTAX Integer32 UNITS "0.1 dbm" MAX-ACCESS read-only STATUS current DESCRIPTION "The lowest optical power monitored at the input during the current 15-minute interval. This object is applicable for an OLT and an ONU. At the OLT, it has a distinct value for each virtual interface." ::= { dot3ExtPkgOptIfEntry 3 }

Khermosh

Standards Track

[Page 76]

```
dot3ExtPkgOptIfHighInputPower OBJECT-TYPE
  SYNTAX Integer32
 UNITS "0.1 dbm"
 MAX-ACCESS read-only
  STATUS current
 DESCRIPTION
    "The highest optical power monitored at the input during the
    current 15-minute interval.
    This object is applicable for an OLT and an ONU. At the
    OLT, it has a distinct value for each virtual interface."
  ::= { dot3ExtPkgOptIfEntry 4 }
dot3ExtPkqOptIfLowerInputPowerThreshold OBJECT-TYPE
  SYNTAX Integer32
  UNITS "0.1 dbm"
 MAX-ACCESS read-write
  STATUS current
 DESCRIPTION
    "The lower limit threshold on input power. If
    dot3ExtPkgOptIfInputPower drops to this value or below,
    a Threshold Crossing Alert (TCA) should be sent.
    Reading will present the threshold value. Writing will
    set the value of the threshold.
    The write operation is not restricted in this document
    and can be done at any time. Changing
    dot3ExtPkgOptIfLowerInputPowerThreshold can lead to a Threshold
    Crossing Alert (TCA) being sent for the respective interface.
    This alert may be leading to an interruption of service for the
    users connected to the respective EPON interface, depending on
     the system action on such an alert.
    This object is applicable for an OLT and an ONU. At the
    OLT, it has a distinct value for each virtual interface."
  ::= { dot3ExtPkgOptIfEntry 5 }
dot3ExtPkgOptIfUpperInputPowerThreshold OBJECT-TYPE
  SYNTAX Integer32
 UNITS "0.1 dbm"
 MAX-ACCESS read-write
  STATUS current
 DESCRIPTION
    "The upper limit threshold on input power. If
    dot3ExtPkgOptIfInputPower reaches or exceeds this value,
    a Threshold Crossing Alert (TCA) should be sent.
    Reading will present the threshold value. Writing will
    set the value of the threshold.
    The write operation is not restricted in this document
    and can be done at any time. Changing
    dot3ExtPkgOptIfUpperInputPowerThreshold can lead to a Threshold
```

Standards Track

[Page 77]

Crossing Alert (TCA) being sent for the respective interface. This alert may be leading to an interruption of service for the users connected to the respective EPON interface, depending on the system action on such an alert. This object is applicable for an OLT and an ONU. At the OLT, it has a distinct value for each virtual interface." ::= { dot3ExtPkgOptIfEntry 6 } dot3ExtPkgOptIfOutputPower OBJECT-TYPE SYNTAX Integer32 UNITS "0.1 dbm" MAX-ACCESS read-only STATUS current DESCRIPTION "The optical power monitored at the output. This object is applicable for an OLT and an ONU. At the OLT, it has a distinct value for each virtual interface." ::= { dot3ExtPkgOptIfEntry 7 } dot3ExtPkgOptIfLowOutputPower OBJECT-TYPE SYNTAX Integer32 UNITS "0.1 dbm" MAX-ACCESS read-only STATUS current DESCRIPTION "The lowest optical power monitored at the output during the current 15-minute interval. This object is applicable for an OLT and an ONU. At the OLT, it has a distinct value for each virtual interface." ::= { dot3ExtPkgOptIfEntry 8 } dot3ExtPkgOptIfHighOutputPower OBJECT-TYPE SYNTAX Integer32 UNITS "0.1 dbm" MAX-ACCESS read-only STATUS current DESCRIPTION "The highest optical power monitored at the output during the current 15-minute interval. This object is applicable for an OLT and an ONU. At the OLT, it has a distinct value for each virtual interface." ::= { dot3ExtPkgOptIfEntry 9 } dot3ExtPkgOptIfLowerOutputPowerThreshold OBJECT-TYPE SYNTAX Integer32 UNITS "0.1 dbm" MAX-ACCESS read-write STATUS current

Khermosh

Standards Track

[Page 78]

```
RFC 4837
```

DESCRIPTION "The lower limit threshold on output power. If dot3ExtPkgOptIfOutputPower drops to this value or below, a Threshold Crossing Alert (TCA) should be sent. Reading will present the threshold value. Writing will set the value of the threshold. The write operation is not restricted in this document and can be done at any time. Changing dot3ExtPkgOptIfLowerOutputPowerThreshold can lead to a Threshold Crossing Alert (TCA) being sent for the respective interface. This alert may be leading to an interruption of service for the users connected to the respective EPON interface, depending on the system action on such an alert. This object is applicable for an OLT and an ONU. At the OLT, it has a distinct value for each virtual interface." ::= { dot3ExtPkgOptIfEntry 10 } dot3ExtPkgOptIfUpperOutputPowerThreshold OBJECT-TYPE SYNTAX Integer32 UNITS "0.1 dbm" MAX-ACCESS read-write STATUS current DESCRIPTION "The upper limit threshold on output power. If dot3ExtPkgOptIfOutputPower reaches or exceeds this value, a Threshold Crossing Alert (TCA) should be sent. Reading will present the threshold value. Writing will set the value of the threshold. The write operation is not restricted in this document and can be done at any time. Changing dot3ExtPkgOptIfUpperOutputPowerThreshold can lead to a Threshold Crossing Alert (TCA) being sent for the respective interface. This alert may be leading to an interruption of service of the users connected to the respective EPON interface, depending on the system action on such an alert. This object is applicable for an OLT and an ONU. At the OLT, it has a distinct value for each virtual interface." ::= { dot3ExtPkgOptIfEntry 11 } dot3ExtPkgOptIfSignalDetect OBJECT-TYPE SYNTAX TruthValue MAX-ACCESS read-only STATUS current DESCRIPTION "When getting true(1), there is a valid optical signal at the receive that is above the optical power level for signal detection. When getting false(2) the optical signal at the receive is below the optical power level

Khermosh

Standards Track

[Page 79]

for signal detection. This object is applicable for an OLT and an ONU. At the OLT, it has a distinct value for each virtual interface." DEFVAL { false } ::= { dot3ExtPkgOptIfEntry 12 } dot3ExtPkgOptIfTransmitAlarm OBJECT-TYPE SYNTAX TruthValue MAX-ACCESS read-only STATUS current DESCRIPTION "When getting true(1) there is a non-valid optical signal at the transmit of the interface, either a higher level or lower level than expected. When getting false(2) the optical signal at the transmit is valid and in the required range. This object is applicable for an OLT and an ONU. At the OLT, it has a distinct value for each virtual interface." DEFVAL { false } ::= { dot3ExtPkgOptIfEntry 13 } dot3ExtPkgOptIfTransmitEnable OBJECT-TYPE SYNTAX TruthValue MAX-ACCESS read-write STATUS current DESCRIPTION "Setting this object to true(1) will cause the optical interface to start transmission (according to the control protocol specified for the logical interface). Setting this object to false(2) will cause the interface to stop the optical transmission. When getting true(1), the optical interface is in transmitting mode (obeying to the logical control protocol). When getting false(2), the optical interface is not in transmitting mode. The write operation is not restricted in this document and can be done at any time. Changing dot3ExtPkgOptIfTransmitEnable state can lead to a halt in the optical transmission of the respective interface leading to an interruption of service of the users connected to the respective EPON interface. The object is relevant when the admin state of the interface is active as set by the dot3MpcpAdminState. This object is applicable for an OLT and an ONU. At the OLT it, has a distinct value for each virtual interface." DEFVAL { false } ::= { dot3ExtPkgOptIfEntry 14 }

Khermosh

Standards Track

[Page 80]

July 2007

```
-- Conformance Statements
-- Conformance Groups
                  OBJECT IDENTIFIER ::= { dot3EponConformance 1 }
dot3EponGroups
dot3MpcpGroupBase OBJECT-GROUP
    OBJECTS {
            dot3MpcpOperStatus,
            dot3MpcpAdminState,
            dot3MpcpMode,
            dot3MpcpSyncTime,
            dot3MpcpLinkID,
            dot3MpcpRemoteMACAddress,
            dot3MpcpRegistrationState,
            dot3MpcpMaximumPendingGrants,
            dot3MpcpTransmitElapsed,
            dot3MpcpReceiveElapsed,
            dot3MpcpRoundTripTime
    }
    STATUS current
    DESCRIPTION
           "A collection of objects of dot3 Mpcp Control entity state
            definition. Objects are per LLID."
    ::= { dot3EponGroups 1 }
dot3MpcpGroupStat OBJECT-GROUP
    OBJECTS {
            dot3MpcpMACCtrlFramesTransmitted,
            dot3MpcpMACCtrlFramesReceived,
            dot3MpcpDiscoveryWindowsSent,
            dot3MpcpDiscoveryTimeout,
            dot3MpcpTxRegRequest,
            dot3MpcpRxRegRequest,
            dot3MpcpTxRegAck,
            dot3MpcpRxRegAck,
            dot3MpcpTxReport,
            dot3MpcpRxReport,
            dot3MpcpTxGate,
            dot3MpcpRxGate,
            dot3MpcpTxRegister,
            dot3MpcpRxRegister
    }
    STATUS current
    DESCRIPTION
            "A collection of objects of dot3 Mpcp Statistics.
             Objects are per LLID."
    ::= { dot3EponGroups 2 }
```

Khermosh

Standards Track

[Page 81]

```
dot30mpeGroupID OBJECT-GROUP
    OBJECTS {
            dot30mpEmulationType
    STATUS current
   DESCRIPTION
            "A collection of objects of dot3 OMP emulation entity
             state definition. Objects are per LLID."
    ::= { dot3EponGroups 3 }
dot3OmpeGroupStat OBJECT-GROUP
    OBJECTS {
            dot30mpEmulationSLDErrors,
            dot30mpEmulationCRC8Errors,
            dot30mpEmulationBadLLID,
            dot30mpEmulationGoodLLID,
            dot30mpEmulationOnuPonCastLLID,
            dot30mpEmulationOltPonCastLLID,
            dot30mpEmulationBroadcastBitNotOnuLlid,
            dot30mpEmulationOnuLLIDNotBroadcast,
            dot3OmpEmulationBroadcastBitPlusOnuLlid,
            dot30mpEmulationNotBroadcastBitNotOnuLlid
    STATUS current
   DESCRIPTION
            "A collection of objects of dot3 OMP emulation
             Statistics. Objects are per LLID."
    ::= { dot3EponGroups 4 }
dot3EponFecGroupAll OBJECT-GROUP
    OBJECTS {
            dot3EponFecPCSCodingViolation,
            dot3EponFecAbility,
            dot3EponFecMode,
            dot3EponFecCorrectedBlocks,
            dot3EponFecUncorrectableBlocks,
            dot3EponFecBufferHeadCodingViolation
    STATUS current
   DESCRIPTION
            "A collection of objects of dot3 FEC group control and
            statistics. Objects are per LLID."
    ::= { dot3EponGroups 5 }
dot3ExtPkgGroupControl OBJECT-GROUP
    OBJECTS {
            dot3ExtPkgObjectReset,
```

Standards Track

[Page 82]

```
RFC 4837
```

```
dot3ExtPkgObjectPowerDown,
            dot3ExtPkgObjectNumberOfLLIDs,
            dot3ExtPkgObjectFecEnabled,
            dot3ExtPkgObjectReportMaximumNumQueues,
            dot3ExtPkgObjectRegisterAction
    STATUS current
   DESCRIPTION
            "A collection of objects of dot3ExtPkg control
             definition. Objects are per LLID."
    ::= { dot3EponGroups 6 }
dot3ExtPkgGroupQueue OBJECT-GROUP
   OBJECTS {
     dot3ExtPkgObjectReportNumThreshold,
     dot3ExtPkgObjectReportMaximumNumThreshold,
    dot3ExtPkgStatTxFramesQueue,
    dot3ExtPkgStatRxFramesQueue,
    dot3ExtPkgStatDroppedFramesQueue
    STATUS current
    DESCRIPTION
            "A collection of objects of dot3ExtPkg Queue
             control. Objects are per LLID, per queue."
    ::= { dot3EponGroups 7 }
dot3ExtPkgGroupQueueSets OBJECT-GROUP
    OBJECTS {
    dot3ExtPkgObjectReportThreshold
    }
    STATUS current
   DESCRIPTION
            "A collection of objects of dot3ExtPkg queue_set
            control. Objects are per LLID, per queue, per
             queue_set."
    ::= { dot3EponGroups 8 }
dot3ExtPkgGroupOptIf OBJECT-GROUP
    OBJECTS {
   dot3ExtPkgOptIfSuspectedFlag,
    dot3ExtPkgOptIfInputPower,
     dot3ExtPkgOptIfLowInputPower,
     dot3ExtPkgOptIfHighInputPower,
     dot3ExtPkgOptIfLowerInputPowerThreshold,
     dot3ExtPkgOptIfUpperInputPowerThreshold,
     dot3ExtPkgOptIfOutputPower,
     dot3ExtPkgOptIfLowOutputPower,
     dot3ExtPkgOptIfHighOutputPower,
```

Standards Track

[Page 83]

[Page 84]

```
dot3ExtPkgOptIfLowerOutputPowerThreshold,
    dot3ExtPkgOptIfUpperOutputPowerThreshold,
     dot3ExtPkgOptIfSignalDetect,
     dot3ExtPkgOptIfTransmitAlarm,
     dot3ExtPkgOptIfTransmitEnable
     }
    STATUS current
   DESCRIPTION
            "A collection of objects of control and status indication
            of the optical interface.
            Objects are per LLID."
    ::= { dot3EponGroups 9 }
-- Compliance
   dot3EponCompliances
      OBJECT IDENTIFIER ::= { dot3EponConformance 2 }
dot3MPCPCompliance MODULE-COMPLIANCE
    STATUS
               current
    DESCRIPTION "The compliance statement for Multi-Point
                Control Protocol interfaces."
   MODULE -- this module
   MANDATORY-GROUPS { dot3MpcpGroupBase}
    GROUP
               dot3MpcpGroupStat
  DESCRIPTION "This group is mandatory for all MPCP supporting
                interfaces for statistics collection."
   ::= { dot3EponCompliances 1}
dot3OmpeCompliance MODULE-COMPLIANCE
    STATUS
               current
    DESCRIPTION "The compliance statement for OMPEmulation
                interfaces."
   MODULE -- this module
   MANDATORY-GROUPS { dot30mpeGroupID}
               dot30mpeGroupStat
    GROUP
   DESCRIPTION "This group is mandatory for all OMPemulation
                 supporting interfaces for statistics collection."
    ::= { dot3EponCompliances 2}
dot3EponFecCompliance MODULE-COMPLIANCE
    STATUS
               current
   DESCRIPTION "The compliance statement for FEC EPON interfaces.
```

Standards Track

July 2007

RFC 4837

This group is mandatory for all FEC supporting interfaces for control and statistics collection." MODULE -- this module MANDATORY-GROUPS { dot3EponFecGroupAll } ::= { dot3EponCompliances 3} dot3ExtPkgCompliance MODULE-COMPLIANCE STATUS current DESCRIPTION "The compliance statement for EPON Interfaces using the extended package." MODULE -- this module MANDATORY-GROUPS { dot3ExtPkgGroupControl } GROUP dot3ExtPkgGroupQueue DESCRIPTION " This group is mandatory for all EPON interfaces supporting REPORT queue management of the extended package." GROUP dot3ExtPkgGroupQueueSets DESCRIPTION " This group is mandatory for all EPON interfaces supporting REPORT queue\_sets management of the extended package." dot3ExtPkgGroupOptIf GROUP DESCRIPTION "This group is mandatory for all EPON interfaces supporting optical interfaces management, of the extended package." ::= { dot3EponCompliances 4}

END

7. IANA Considerations

IANA has allocated a single object identifier for the MODULE-IDENTITY of the DOT3-EPON-MIB module under the MIB-2 tree.

The MIB module in this document uses the following IANA-assigned OBJECT IDENTIFIER values recorded in the SMI Numbers registry:

Descriptor	OBJECT IDENTIFIER value
dot3EponMIB	{ mib-2 155 }

Khermosh

Standards Track

[Page 85]

## 8. Acknowledgements

This document is the result of the efforts of the HUBMIB Working Group. Some special thanks to Dan Romascanu, who was WG chair during most of the development of this document, and who carefully reviewed and commented on the initial versions of this document. Also, some special thanks to Bert Wijnen, who is the current WG chair, for his review and comments on the final stages of this document.

Special thanks are due to David Perkins for his detailed and helpful MIB Doctor review of this document.

Also, some special thanks to some of the IEEE802.3ah Working Group people for their contribution and additional reviews of the document.

## 9. Security Considerations

There are number of managed objects defined in this MIB module that have a MAX-ACCESS clause of read-write or read-create. Writing to these objects can have potentially disruptive effects on network operation, including:

Changing dot3MpcpAdminState state can lead to disabling the Multi-Point Control Protocol on the respective interface, leading to the interruption of service for the users connected to the respective EPON interface.

Changing dot3EponFecMode state can lead to disabling the Forward Error Correction on the respective interface, which can lead to a degradation of the optical link, and therefore may lead to an interruption of service for the users connected to the respective EPON interface.

Changing dot3ExtPkgObjectReset state can lead to a reset of the respective interface leading to an interruption of service for the users connected to the respective EPON interface.

Changing dot3ExtPkgObjectPowerDown state can lead to a power down of the respective interface, leading to an interruption of service for the users connected to the respective EPON interface.

Changing dot3ExtPkgObjectFecEnabled state can lead to disabling the Forward Error Correction on the respective interface, which can lead to a degradation of the optical link, and therefore may lead to an interruption of service for the users connected to the respective EPON interface.

Khermosh

Standards Track

[Page 86]

Changing dot3ExtPkgObjectRegisterAction state can lead to a change in the registration state of the respective interface, leading to a deregistration and an interruption of service for the users connected to the respective EPON interface.

Changing dot3ExtPkgObjectReportNumThreshold can lead to a change in the reporting of the ONU interface and therefore to a change in the bandwidth allocation of the respective interface. This change may lead a degradation or an interruption of service for the users connected to the respective EPON interface.

Changing dot3ExtPkgObjectReportThreshold can lead to a change in the reporting of the ONU interface and therefore to a change in the bandwidth allocation of the respective interface. This change may lead a degradation or an interruption of service for the users connected to the respective EPON interface.

Changing dot3ExtPkgOptIfLowerInputPowerThreshold can lead to a Threshold Crossing Alert (TCA) being sent for the respective interface. This alert may be leading to an interruption of service for the users connected to the respective EPON interface, depending on the system action on such an alert.

Changing dot3ExtPkgOptIfUpperInputPowerThreshold can lead to a Threshold Crossing Alert (TCA) being sent for the respective interface. This alert may be leading to an interruption of service for the users connected to the respective EPON interface, depending on the system action on such an alert.

Changing dot3ExtPkgOptIfLowerOutputPowerThreshold can lead to a Threshold Crossing Alert (TCA) being sent for the respective interface. This alert may be leading to an interruption of service for the users connected to the respective EPON interface, depending on the system action on such an alert.

Changing dot3ExtPkgOptIfUpperOutputPowerThreshold can lead to a Threshold Crossing Alert (TCA) being sent for the respective interface. This alert may be leading to an interruption of service for the users connected to the respective EPON interface, depending on the system action on such an alert.

Changing dot3ExtPkgOptIfTransmitEnable state can lead to a halt in the optical transmission of the respective interface, leading to an interruption of service for the users connected to the respective EPON interface.

Khermosh

Standards Track

[Page 87]

The user of this MIB module must therefore be aware that support for SET operations in a non-secure environment without proper protection can have a negative effect on network operations.

The readable objects in this MIB module (i.e., those with MAX-ACCESS other than not-accessible) may be considered sensitive in some environments since, collectively, they provide information about the performance of network interfaces and can reveal some aspects of their configuration. In such environments it is important to control even GET and NOTIFY access to these objects and possibly even to encrypt their values when sending them over the network via SNMP.

SNMP versions prior to SNMPv3 did not include adequate security. Even if the network itself is secure (for example by using IPsec), even then, there is no control as to who on the secure network is allowed to access and GET/SET (read/change/create/delete) the objects in this MIB module.

It is RECOMMENDED that implementers consider the security features as provided by the SNMPv3 framework (see [RFC3410], section 8), including full support for the SNMPv3 cryptographic mechanisms (for authentication and privacy).

Further, deployment of SNMP versions prior to SNMPv3 is NOT RECOMMENDED. Instead, it is RECOMMENDED to deploy SNMPv3 and to enable cryptographic security. It is then a customer/operator responsibility to ensure that the SNMP entity giving access to an instance of this MIB module is properly configured to give access to the objects only to those principals (users) that have legitimate rights to indeed GET or SET (change/create/delete) them.

10. References

10.1. Normative References

- [802.1d] IEEE, "Institute of Electrical and Electronic Engineers, 802.1D-2004, IEEE Standard for Local and metropolitan area networks Media Access Control (MAC) Bridges.", June 2004.
- [802.3] IEEE, "Institute of Electrical and Electronic Engineers, IEEE Std 802.3-2002, "IEEE Standard for Carrier Sense Multiple Access with Collision Detection (CSMA/CD) Access Method and Physical Layer Specifications.", December 2002.

Khermosh

Standards Track

[Page 88]

- [802.3ah] IEEE, "Institute of Electrical and Electronic Engineers, IEEE Std 802.3ah-2004. Information technology - Telecommunications and information exchange between systems - Local and metropolitan area networks - Specific requirements - Part 3: Carrier sense multiple access with collision detection (CSMA/CD) access method and physical layer specifications - Media Access Control Parameters, Physical Layers and Management Parameters for subscriber access networks.", IEEE Std 802.3ah-2004, October 2004.
- [ITU-T.G.975] ITU, "ITU-T, SERIES G: TRANSMISSION SYSTEMS AND MEDIA, DIGITAL SYSTEMS AND NETWORKS Digital sections and digital line system - Optical fibre submarine cable systems Forward error correction for submarine systems, ITU-T Recommendation G.975", October 2000.
- [ITU-T.G.983] ITU, "ITU-T, SERIES G: TRANSMISSION SYSTEMS AND MEDIA, DIGITAL SYSTEMS AND NETWORKS, Digital transmission systems - Digital sections and digital line system -Optical line systems for local and access networks Broadband optical access systems based on Passive Optical Networks (PON), ITU-T Recommendation G.983.1", October 1998.
- [RFC2119] Bradner, S., "Key words for use in RFCs to Indicate Requirement Levels", BCP 14, RFC 2119, March 1997.
- [RFC2578] McCloghrie, K., Ed., Perkins, D., Ed., and J. Schoenwaelder, Ed., "Structure of Management Information Version 2 (SMIv2)", STD 58, RFC 2578, April 1999.
- [RFC2579] McCloghrie, K., Ed., Perkins, D., Ed., and J. Schoenwaelder, Ed., "Textual Conventions for SMIv2", STD 58, RFC 2579, April 1999.
- [RFC2580] McCloghrie, K., Perkins, D., and J. Schoenwaelder, "Conformance Statements for SMIv2", STD 58, RFC 2580, April 1999.
- [RFC2863] McCloghrie, K. and F. Kastenholz, "The Interfaces Group MIB", RFC 2863, June 2000.
- [RFC2864] McCloghrie, K. and G. Hanson, "The Inverted Stack Table Extension to the Interfaces Group MIB", RFC 2864, June 2000.

Khermosh Sta	andards Track	[Page	89]
--------------	---------------	-------	-----

- RFC 4837
  - [RFC3635] Flick, J., "Definitions of Managed Objects for the Ethernet-like Interface Types", RFC 3635, September 2003.
  - [RFC4836] Beili, E., "Definitions of Managed Objects for IEEE 802.3 Medium Attachment Units (MAUs)", RFC 4836, April 2007.
- 10.2. Informative References
  - [RFC1525] Decker, E., McCloghrie, K., Langille, P., and A. Rijsinghani, "Definitions of Managed Objects for Source Routing Bridges", RFC 1525, September 1993.
  - [RFC3410] Case, J., Mundy, R., Partain, D., and B. Stewart, "Introduction and Applicability Statements for Internet-Standard Management Framework", RFC 3410, December 2002.
  - [RFC4188] Norseth, K. and E. Bell, "Definitions of Managed Objects for Bridges", RFC 4188, September 2005.
  - [RFC4878] Squire, M., "Definitions and Managed Objects for Operations, Administration, and Maintenance (OAM) Functions on Ethernet-Like Interfaces", RFC 4878, June 2007.

Author's Address

Lior Khermosh PMC-SIERRA Kohav Hertzelia bldg, 4 Hasadnaot St., Hertzliya Pituach, 46120 ISRAEL

Phone: +972-9-9628000 Ext: 302
Fax: +972-9-9628001
EMail: lior\_khermosh@pmc-sierra.com

Khermosh

Standards Track

[Page 90]

Full Copyright Statement

Copyright (C) The IETF Trust (2007).

This document is subject to the rights, licenses and restrictions contained in BCP 78, and except as set forth therein, the authors retain all their rights.

This document and the information contained herein are provided on an "AS IS" basis and THE CONTRIBUTOR, THE ORGANIZATION HE/SHE REPRESENTS OR IS SPONSORED BY (IF ANY), THE INTERNET SOCIETY, THE IETF TRUST AND THE INTERNET ENGINEERING TASK FORCE DISCLAIM ALL WARRANTIES, EXPRESS OR IMPLIED, INCLUDING BUT NOT LIMITED TO ANY WARRANTY THAT THE USE OF THE INFORMATION HEREIN WILL NOT INFRINGE ANY RIGHTS OR ANY IMPLIED WARRANTIES OF MERCHANTABILITY OR FITNESS FOR A PARTICULAR PURPOSE.

Intellectual Property

The IETF takes no position regarding the validity or scope of any Intellectual Property Rights or other rights that might be claimed to pertain to the implementation or use of the technology described in this document or the extent to which any license under such rights might or might not be available; nor does it represent that it has made any independent effort to identify any such rights. Information on the procedures with respect to rights in RFC documents can be found in BCP 78 and BCP 79.

Copies of IPR disclosures made to the IETF Secretariat and any assurances of licenses to be made available, or the result of an attempt made to obtain a general license or permission for the use of such proprietary rights by implementers or users of this specification can be obtained from the IETF on-line IPR repository at http://www.ietf.org/ipr.

The IETF invites any interested party to bring to its attention any copyrights, patents or patent applications, or other proprietary rights that may cover technology that may be required to implement this standard. Please address the information to the IETF at ietf-ipr@ietf.org.

Acknowledgement

Funding for the RFC Editor function is currently provided by the Internet Society.

Khermosh

Standards Track

[Page 91]